Prairie View A&M University
Digital Commons @PVAMU

Football Media Guides

Athletics

9-16-1978

Football Media Guide-1978

Prairie View A&M University

Follow this and additional works at: https://digitalcommons.pvamu.edu/football-media-guides

Recommended Citation

Prairie View A&M University. (1978). Football Media Guide- 1978. Retrieved from https://digitalcommons.pvamu.edu/football-media-guides/3

This Book is brought to you for free and open access by the Athletics at Digital Commons @PVAMU. It has been accepted for inclusion in Football Media Guides by an authorized administrator of Digital Commons @PVAMU. For more information, please contact hvkoshy@pvamu.edu.

100™THEYEARPANTHERSIN 1978

Prairie View A&M University

8 FOOTBALL PRESS GUIDE

1978 FOOTBALL SCHEDULE

SEPTEMBER Site Time Opponent Date 16 Jackson, Mississippi 7:30 p.m. Jackson State University Baton Rouge, Louisiana 6:30 p.m. 23 Southern University Grambling State University Beaumont, Texas 7:30 p.m. 30 OCTOBER 7 Southwest Texas State University San Antonio, Texas 7:30 p.m. 14 **Texas Lutheran College** Prairie View, Texas 1:30 p.m. Dallas, Texas 21 **Bishop College** 7:30 p.m. 28 Mississippi Valley State University Itta Bena, Mississippi 1:30 p.m. NOVEMBER University Arkansas-Pine Bluff (Homecoming) 4 Prairie View, Texas 1:30 p.m. 11 Alcorn State University Prairie View, Texas 1:30 p.m. 18 **Texas Southern University** Houston, Texas 7:30 p.m.

1977 RESULTS AND ATTENDANCE

Date		Opponent	Site	We	They	Attendance
Sept.	10	East Texas State University	Dallas	10	38	5,800
Sept.	17	Texas State University	Prairie View	2	27	5,000
Sept.	24	Southern University	Houston	7	46	13,000
Oct.	1	Grambling State University	Grambling	7	70	13,000
Oct.	8	South West Texas State	San Marcos	19	7	1,100
Oct.	15	Texas Lutheran College	Seguin	14	19	4,500
Oct.	22	Bishop	Dallas	39	14	700
Oct.	29HC	Mississippi Valley State	Prairie View	3	0	10,000
Nov.	5	NAPB	Pine Bluff	20	33	2,000
Nov.	12	Texas Southern University	Lorman, Mississippi	12	31	500
Nov.	19	Texas Southern University	Houston	28	29	7,511

MEMO TO THE MEDIA

The football guide has been designated to serve members of the working media during their coverage of Prairie View A&M University football. And additional information desired may be made by contacting the Sports Information Office.

MEDIA CREDENTIALS

All request must be made in writing to the Sports Information Office. These requests should be made prior to the season if you plan to staff all-home games. Weekly requests should be made one week in advance of the home game to be worked. Seats will be assigned along media row by request only.

RADIO NETWORKS: Visiting Radio Stations must make requests at least one week prior to playing Prairie View.

PHOTOGRAPHERS: Photo passes must be requested by the Sports Editor of Sports Director of a media outlet.

COACHES AND NON-WORKING PRESS: Coaches who are to scout PV games are asked to request press pass two weeks in advance of the game. Because of lack os space, priority in the press box will be given to the coach whose team plays PVU next. All other non-working people are asked to take seats elsewhere.

SERVICES: Halftime, and final statistics, lineups and play-by-play will be passed out. Telecopier is available before and after game. Coaches interviews are desired. Soft drinks are served, also.

Sports Information Director: Joe Booker Office Address: New Classroom Bldg. North East end of campus Prairie View A&M University, Prairie View, Texas 77445 Mailing Address: P. O. Box 2849, Prairie View, Texas 77445 Office Phone: 713/857-2810 Student Assistant: Carl Strayhorn

PRAIRIE VIEW A&M UNIVERSITY

1978

Football Press Guide

CONTENTS-

General Information (Facts About PV)	 	 	 	 				• •			. 3
Facts About the President	 	 	 	 							. 4
Prairie View Serving Texas											
Athletic Staff	 	 	 	 	 						. 7
Outlook for 1978	 	 	 		 						. 13
The 1978 Panthers	 	 	 		 						.14
1978 Pre-Season Roster	 	 	 		 						.16
Depth Chart	 	 	 	 							.17
1977 Statistics											
1977 All SWAC Football Team	 	 	 	 	 						. 19
Meet the Lettermen											
A Look at the Opponents	 	 	 		 						.31
Records	 	 	 		 						.42
A Look At the Past	 	 	 		 						. 47
Panther Coaching Records	 	 	 		 						.54
PV A&M Marching Band	 	 	 		 						.61
Cheerleaders and Foxes	 	 	 		 						.63
Former Panthers in Pro-Football	 	 	 		 						. 64
Southwestern Athletic Conference											
SWAC 1978 Football Schedule	 	 	 	 	 	In	si	de	• (Co	ver

Published by University Information Services Sports Information Department

-1-

-SPORTS INFORMATION


Joe Booker, Sports Information Director at Prairie View A&M University during the past ten years has resigned his position, effective September 1, to accept a position in private business. It is his announced plan to continue an interest in sport reporting.

1978 Football Information will be handled by staff members in University Information Services and athletic personnel.

For Athletic Information, Contact —									
Sports Information Office TelAC 713-857-2810									
General Information									
Athletic Department									
Chairman, Athletic Council									

SPORTS INFORMATION DIRECTORS DIRECTORY

Sam Jefferson	Jackson State	.601968-2273
Bennie Thomas	.Southern	.504771-4142
Gary Sims	Grambling	.318247-8345
Gordon McCullough	Southwest Texas	.512245-2263
M. H. Alderson	.Texas Lutheran	.512379-4161
John Lark	.Bishop	.214372-8226
Chuck Prophet	. MVSU	.601254-6641
Carl Whimper	.UAPB	.501535-6700
Augustus Howard	. Alcorn	.601877-3762
Billy Morris	.TSU	.713527-7270



.2-

FACTS ABOUT PRAIRIE VIEW

PRESIDENT — Dr. A. I. Thomas NAME — Prairie View A&M University

FOUNDED - 1876 by the Fifteenth Legislature of the State of Texas

LOCATION — Prairie View, Texas. A college town located forty-five miles northwest of Houston on U. S. Highway 290.

ADMINISTRATION AND TYPE — A part of The Texas A&M University System. A Public state supported senior college. A Land-Grant College.

SPECIAL CHARACTERISTICS — A residential college which houses practically all of its students in dormitories. The college community is self-sufficient, having its own hospital, fire department, steam plant, water system, electrical system, sewer system, security system, telephone and telegraph system, U.S. Post Office, college exchange store, laboratory training schools and all other services to efficiently operate a small town.

ENROLLMENT — 5,500 co-educational (Students are currently enrolled from Texas, 29 other states and 6 foreign countries).

FACULTY AND STAFF — The faculty is versatile, well trained and experienced. Numbering 216, the present faculty members hold doctoral and master's degrees from the leading colleges and universities of the nation and world. The support staff consists of 502 persons.

ACCREDITATION — The college is accredited by the Texas Education Agency, The Southern Association of Secondary Schools and Colleges, The Association of Texas Colleges and the National Council for Accreditation of Teacher Education. All programs in engineering are accredited by the Engineer's Council for Professional Development.

ACADEMIC YEAR — The academic year consists of two semesters, each approximately 18 weeks in length. The summer session consists of two six-week terms.

LIBRARY — The W. R. Banks Library (named for a former president of the college) houses in excess of 150,000 volumes. It now has study space for 600 students simultaneously. A new addition was completed in September, 1968. The addition has doubled the capacity of the present library both in volume and study area. A complete renovation of the original portion was completed in September of 1969.

ALUMNI AND EX-STUDENTS — Over 45,000 CAMPUS AREA — 1,400 acres SCHOOL COLORS — Purple and Gold CONFERENCE — Southwestern Athletic NICKNAME — Panthers STADIUM — Blackshear Field CAPACITY — 6,000

DID YOU KNOW

That the first Prairie View football game was played against Wiley College in 1907, with PV winning 7-0?

That the first Prairie View football coach was W. P. Terrell?

That J. W. Sanford, former President of Langston University was Prairie View's first guarterback?

That Prairie View got its present nickname "Panthers" from former Prairie View coach and athletic director, Henry B. Hucles in 1923?

That Prairie View is the only remaining charter member of the Southwestern Athletic Conference?

That Marion "Bull" Bates was PV's first All-American in football, basketball, baseball, and track?

FACTS ABOUT THE PRESIDENT . . .

Although he is neck-deep in administrative interest, Dr. A. I. Thomas doesn't hesitate to take time out and attend athletic events at the University.

It is fortunate for Prairie View that this amazingly successful executive is an admirable sports fan.

There is a strong bond between the president and the athletic department. He has always treated it most generously, rewarding them according to merit, even during the less successful season.

He has been President at Prairie View since November, 1966.

He attended the public schools of New Orleans and completed two years of liberal arts work at



Dr. A. I. Thomas President ers Degree from Kansas

Xavier University. He received the B. S. and Masters Degree from Kansas State College in 1948 and 1949, respectively.

He received the Ph. D. Degree in 1957 from Ohio State University and has attended Pennsylvania State College, University of Michigan and University of Nebraska.

Dr. Thomas has had a wealth of experience as a teacher, supervisor and administrator. He has also served as a consultant to schools and industrial companies. In 1962, he served as a consultant to the Foreign Operation Administration and completed a study entitled "Technical Education in Liberia."

He is married to the former Iris Butler and is the father of two sons and twin daughters.

FORMER PV PRESIDENTS AND ADMINISTRATIVE HEADS

1878-1879 — L. W. Minor 1879-1884 — E. H. Anderson 1884-1896 — L. C. Anderson 1896-1915 — E. L. Blackshear 1915-1918 — I. M. Terrell 1918-1925 — J. C. Osborne 1926-1947 — Ŵ. R. Banks 1947-1966 — E. B. Evans

1966-1966 - J. M. Drew

PRAIRIE VIEW: SERVING TEXAS AT THE POINT OF ITS GREATEST NEED


One hundred years is a long span in the life of man or an institution. What do the years mean? For man or institution, if they are filled with the honest sweat of service to humanity — with the patient following of that higher law of unflinching fidelity to the dictates of a calling — the years are a benediction.

Prairie View is an institution — a public institution. But an institution is an empty thing without the beating hearts and yearning souls of mortal men. And down the one hundred years of Praire View's existence, men have lived and dreamed here until every blade of grass and every rock, in that wise primordial way in which the primitive earth knows and cares, has joined the choir invisible to bless their memory. For every man whose foot has touched this hallowed soil has found a spirit, and has broadened and deepened it until what started out as an ambitionless meandering stream has become a purposeful river upon whose tide, now turbulent, now tranquil, floats the destiny of countless human hopes and dreams.

The spirit of an institution is the compound of many things — a strange and ofen quixotic amalgam of unrelated, sometimes contradictory, elements. Founded, symbolically, upon the ruins of a slave plantation, this college was authorized in the spirit of fair play of the constitutional convention of 1876 where wisdom would not allow vengeance to triumph over justice. The men of the parent school at College Station, growing ever wiser with the years, have translated that sense of justice into everbroadening channels. The humble student, from every nook and cranny in the land, has the echo of his laughter upon the wind, his hopes within the lurking shadows of our halls and by-ways. The giants, the worldshakers, have stood on our hill to mingle their search for truth with the fledgling's hopes for life. And men of dedication have worked here — worked to bring a new heaven and a new earth often with only faith and their hands — often without the spiritual or material compensation that sacrifices merited — but always with a sense of mission — with sense that somehow, someway, time would reward their efforts — would give to those to whom they had given their minds the victory of a new world — of an enlightened society.

Could we do better at the end of this one hundred years than pay homage to this amalgam, this spirit? Can we do less than dedicate our lives to task of fostering it, nurturing it, stimulating it — that those who will walk this ground, these halls, will know, and be better men because of it?

-5-



ATHLETIC STAFF



ATHLETIC STAFF

CHAIRMAN ATHLETIC COUNCIL	MARION HENRY
HEAD FOOTBALL COACH AND	
HEAD FOOTBALL COACH AND ATHLETIC DIRECTOR	HOOVER WRIGHT
ATHLETIC BUSINESS MANAGER	LEON ENGLISH
ATHLETIC MANAGER	ALTON THACKER
TEAM PHYSICIAN	DR. E. R. OWENS
ATHLETIC SECRETARY	
UNIVERSITY INFORMATION SECRETARY	GLORIA DIMAS
ATHLETIC PHOTOGRAPHERS	RON LEVERETT
	TOM GODWIN
STATISTICIAN	MICHAEL HEARN
STUDENT CLERICAL ASSISTANTS	VANESSA TAYLOR
	DARLA WOODS

-7-

ATHLETIC COUNCIL

Athletics at Prairie View A&M University is administered by an Athletic Council appointed by the University President, Dr. Alvin I. Thomas.

Dr. Marion Henry, Director of the Learning Resources Center at Prairie View is Chariman of the Athletic Council. Dr. Henry has served on the athletic council since 1960.

Other members of the Council are: Dr. Harold Bonner, Director of Manpower; Mr. Charles T. Edwards, Professor of Industrial Education and Technology, and Mr. Brutus Jackson, Director of the Career Planning and Placement Center.



Dr. Marion Henry Chairman Athletic Council

ATHLETIC BUSINESS MANAGER

English is a graduate of Prairie View and was an outstanding track star four years at Prairie View. His great background in athletics gives the athletic business office a wealth of experience. He came to Prairie View in 1969 as professor of Health and Physical Education. He has coached high school football, basketball, and track. He is chairman of the Men's Department of Health and Physical Education.



Leon English

HOW TO REACH US

	AC TIO
Marion Henry, Chairman of Athletic Council	.857-2012
Hoover Wright, Head Football Coach, Athletic Director	857-2413
Robert Kinney, Assistant Football Coach	857-2413
Clitton Gillard, Assistant Football Coach	857-2413
J. C. Williams, Assistant Football Coach	857-2413
Cornelius Cooper, Assistant Football Coach	857-2413
John Tankersley, Assistant Football Coach	857-4918
Leon English, Athletic Business Manager	857-2410
Joe booker, sports Information Director	857-2810
Jesse Hurst, Assistant Coach	857-2413
Alton Thacker, Trainer	857-2413
C. A. Wood, Trainer, Director of University Information and Publications	.857-2117



Hoover J. Wright

HEAD FOOTBALL COACH ATHLETIC DIRECTOR

Hoover J. Wright, a native of Maryland, became Prairie View's fourth head football coach since Billy Nicks stepped down in 1965.

Wright, a 1948 graduate of Maryland State, came to Prairie View in 1961 as an assistant football coach to Billy Nicks.

When Billy Nicks stepped down in 1965, nicks named Wright to succeed him, and in his first season (1966) Wright posted a 5-3-1 record.

In 1968, Wright stepped down from football to devote more time to track, of which he has been head coach since 1961. He was a member of the 1972 Olympics coaching staff and is currently President of the NAIA Track Coaches Association. In track, he has been named NAIA and SWAC coach ot the year and has coached the Panther track teams to four national and two SWAC titles. He was inducted into the NAIA Track Coaches Hall of Fame in May of 1976.

In 1973, then Panther head football coach T. Danzy, was stricken with a heart attack and Wright was asked to serve the year out.

Wright will direct the 1978 Panther team and bring a 13-year head football coaching record (7 at PV) of 58-68-2 with him.

Wright was born in Hebron, Maryland and graduated from F. D. St. Clair High School in Cambridge, Maryland, where he was a member of the soccer team, captain of the basketball team and a star sprinter in track.

He attended college at Maryland State (now Marland Eastern Shore) where he was a star halfback on the 1947 undefeated team. He was basketball captain as a junior and senior, outfielder in baseball and sprinter in track.

He received the Master of Education degree from Penn State in 1951, with emphasis on Physical Education. He has done advanced study at the University of Iowa and North Texas State.

After several years of playing semi-pro basketball, working with Boy Scout troops and attending graduate school, Wright began coaching college athletics at Shorter College at North Little Rock, Arkansas in 1951. He was an instructor of physical education, football coach, men and women's basketball and track coach.

In 1952, he went to Paul Quinn in Waco, where he later became head coach and won championships in every major sport.

In 1961, he came to Prairie View as an assistant to Billy Nicks.

Wright was married in 1951, to Miss Eloise McCreary of Waco, Texas. They have three daughters and one son.



CLIFTON GILLIARD Backfield

Cliff joined the Panther staff in July, 1974. He came to PV from Galena Park High School in Galena Park, Texas.

He is a former PV All-SWAC halfback on the Panther 1958 National Championship team. He lettered three years at PV.

Cliff was a standout high school athlete at Fidelity Manor where he lettered in football, basketball and track. He began coaching at Fidelity in 1960. In 1970 he went to Galena Park as an assistant.

JOHN TANKERSLEY Line Coach

Tankersley joined the PV staff in January, 1974. He came to PV from Wiley College in Marshall, Texas. He previously coached at PV from 1970-72.

He is a former all around athlete from Booker T. Washington High School in Dallas, Texas. He was an All-American tackle at Wiley College.

He has coached at Worthing High in Houston, Yates (Houston) and Booker T. Washington (Houston).

He coached PV to the N.A.I.A. zone title in baseball in 1969, '70, '74, and '75. His team won the district in 1970. His 1975 team was second in SWAC in hitting.





CORNELIUS COOPER Line Coach

Cooper joined the Panther staff in July, 1974. He came to PV from Jefferson County High School in Monticello, Florida.

He is a former PV All-SWAC performer and was drafted by the Miami Dolphins in 1969.

He was assistant coach at Jefferson County High four years where from 1971-73 the team won 33 games and lost 2. They won the Florida Crown title in 1971-73 and the class 2A state in 1972.



JESSE H. HURST Assistant Coach & Scout

Hurst joined the Panther staff in September, 1974. He is a former Oklahoma State standout football and baseball star, where he graduated in 1963. His is a native of Houston, Texas, and attended Jack Yates High School, where he played football and baseball, making all-city in both sports. He played Army football and baseball, also.

Assistant Coach • Defensive Line

Kinney came to Prairie View with Coach Hillyer's staff in 1971, and has a variety of experience. He is a graduate of Lanier High School in Jackson, Mississippi, where he was an all-round athlete. Kinney attended college at Wiley in Marshall, Texas. At Wiley he was a mainstay tackle for the late legendary "Pop" Long. His senior year he was named to the *Pittsburgh Courier* All-American team.

After graduating from Wiley in 1965, he signed with the Kansas City Chiefs. He returned to Wiley in 1965 and joined the staff as head defensive coach, golf coach and Dean of the Athletic Dormitory. In 1966, he served as assistant football coach and head golf coach. When Wiley dropped football, Kinney went to Arkansas



A.M.&N. at Pine Bluff as assistant defensive coach and remained until coming to Prairie View.



J. C. WILLIAMS Assistant Coach

Williams came to PV in 1972 as an assistant. He was a two-time All-SWAC linebacker at Alcorn, where he graduated in 1967.

He attended high school in Ruleville, Mississippi, where he was All-Big 8 in football three years, and two years in basketball. He captained Alcorn's 1966-67 team and was voted the Best Defensive player in his senior year.

He served as assistant coach at Rosa Temple, in Vicksburg, Mississippi, from 1967 to 1971, where the team went 40-0-2. In 1971, he went to South Vicksburg High as assistant, where the team went 7-3.

ATHLETIC STAFF















Alton Thacker Athletic Manager

Patricia Hood Athletic Secretary

> Ron Leverrett Game Filmer

Tom Godwin Photographer


Annecia Childers Statistician

> Michael Hearn Statistician

Darla Wood Typist for Sports Publicity

> Dr. E. R. Owens Team Physician

OUTLOOK FOR '78



THE 1978 PANTHERS

Panther head football coach and Athletic Director Hoover Wright is making no out-of-sight predictions for his "Cats" this season. However, Wright does forecast a vast improvement from last season.

The Panthers are coming off a 3-8 1977 campaign that could very well have been 6-5. The Panthers return 29 lettermen, 10 offensive lettermen, and 19 defensive lettermen.

Prairie View seems well-balanced both offensively and defensively. The defense returns most of its starters headed by All Everything end James Cowans. Richard Bennett, Adrian Thomas and Jesse Horace, also proven performers on defense.

On offense, the "Het set" Charles Weatherspoon and Steve O'Gilbert, return to give the Panthers a potent backfield along with the "Rifleman" quarterback Richard Warefield. All SWAC Gerald Holman offers ample protection for Panther runners and passers.

THE OFFENSIVE LINE

All SWAC tackle Gerald Holman (6-2, 250 lbs.) is one of the best in the nation. Quarterback Richard Warefield is a proven passer and Charles Weatherspoon and Steve O'Gilbert, can run with the best. Harold Norfleet, (6-5, 265 lbs.) can also open up wide traffic lanes for Panther runners. Michael "Road Runner" Willis can also get on the scoreboard.

RETURNING VETS

Gerald Holman (OT), Harold Norfleet (OT), Melvin Labat (C), Melvin Gentry (OG), Gerald Davis (C), Keith Albury (OT) and Gerald Winfrey (OG).

TIGHT ENDS

The Panthers lost both starters Develous Weatherspoon and Greg Anderson. Wright feels he has ample replacement in Eugene Scott and Bobby Barker. Sherwood Burkes may also see action here. Returning vet is Eugene Scott (TE).

WIDE RECEIVERS

Veteran performer Wayland Gay is gone after three outstanding campaigns. Several promising newcomers will get shots at the position. Tracy Jones and Stewart Williams. There are no returning vets.

THE 1978 PANTHERS

QUARTERBACKS

Richard Warefield, one of the top passers in the Southwestern Athletic Conference returns for his final campaign. Punter Gary Nicholas is ready under the wings should Warefield falter as is promising freshman Ken Jones.

RUNNING BACKS

The Panthers have the SWAC's best in Charles Weatherspoon, one of the top rushers in SWAC last year, along with Steve O'Gilbert, Oscar Cooper, and Mike Willis, all returning veterans.

THE DEFENSIVE LINE

Led by All American James Cowans (6-3, 235) and Richard Bennett (6-4, 250) the Panther line rates with SWAC's best . . . Bob Stigger, (260), Darrell Sammon (240), Larry Jackson (225) and Sam Singleton, head the vets.

RETURNING VETS

Richard Bennett (T), James Cowans (E), Darrell Sammon (T), Bob Stiggers (G), Larry Jackson (E), Sam Singleton (G).

LINEBACKERS

All SWAC performer Jesse Horace (6-3, 230), heads a list of veterans that include Cedric Melcher, Alvis Prince and Sherwood Burkes.

SECONDARY

All everything performer Adrian Thomas is one of SWAC's best . . . the Panther secondary is solid with Andrew Winzer, Robert Alexander, Jerome Herd, Delbert Bright, Charles Hawkins and John leans; all returning vets.

KICKING GAME

Gary Nicholas, who was second in the Southwestern Athletic Conference in punting is back . . . Nicholas also kicked field goals.

1978 PRAIRIE VIEW NUMERICAL ROSTER

	1770 1 14					
No.	Nome	Pos.	Ht.	Wt.	Class	Hometown
3		.RB	.5-10	. 173	 Fr	Atlanta, Ga.
4	Kenneth Reeves			.155	 Fr	Marshall, Tx.
5	Oliver Allen		.5-10			
10	Kenneth Jones	.QB	.6-1		 Fr	Dade City, Fla.
11		.QB	.6-1 1/2	.184	 Sr	Dollos, Tx.
12	John Walker				 Fr	Houston, Tx.
13		.QB		.187	 Fr	Houston, Tx.
14		.QB		.170	 Fr	Decatur, Tx.
15		.QB	.6-3	.193	 Sr	Crockett, Tx.
16	Joseph Bryant		.5-10	.160	 Fr	Burkesville, Tx.
17	Joseph James	.DB	.6-3	.180	 Fr	Atlanta, Ga.
18		.DB				Houston, Tx.
19	Floyd Richardson			.180	 Jr	San Antonio, Tx.
20	Robert Alexander	.DB	.6-21/2	.177	 Soph	Monticello, Fla.
21	Tony Coleman	RB	.5-10	175	 Fr	Beaumont, Tx.
22	John Zachary	.DB	.6-2	.178	Fr	Waco, Tx.
23	Murk Hornsby	.DB	.6-3	.185	 Fr	San Antonio, Tx.
24	Adrian Thomas	.DB	.5-11		 Sr	Houston, Tx.
25	John leans	.DB	.6-0	.182	 Jr	Houston, Tx.
26	Ellwyn Dean	.DB	.5-11	.181	 Fr	Kansas City, Mo.
27	Oscar Cooper	.RB	.5-10	.178	 Soph	Houston, Tx.
28	Steven O'Gilbert		.5-11	.182	 Sr	.Kirbyville, Tx.
29		.RB	.5-10	.173	 Fr	Port Arthur, Tx.
30	Billy Moses	. RB	.6-0	.160	 Fr	. Atlanta, Ga.
31		.RB	.6-0		 Fr	Utah. Ala.
32	Howard Grant	.FB	.6-1	.227	 Fr	Milwaukee, Wi.
33	Charles Weatherspoon	.RB	.5-11	.198	Sr	Pineland, Tx.
34	Kirk Boykin					
35	Anthony Bush	.FB	.5-6	.189		.Triby, Fla.
36	Kim Watts	.FB	.5-10	.215	 Fr	Austin, Tx.
37	Ricky Bryant					
40	Hollis Scott	.DB	6-0	.175	 Fr	Corpus Christi, Tx.
42	Don Johnson	LB	.6-3	201	 Fr	Dallas, Tx.
43		DB	.6-1		 lr	Houston, Tx.
44	Sylvester Peck			168	 	
45	Greg Johnson	.DB	5-11	.188	 Fr	Houston, Tx.
46	Antonio Butler	.DB	.6-2	180	 Fr	
47	Paul Rhodes	.RB	.5-10		Fr	Austin, Tx.
48	Jerome Herd	.DB	.6-1	183	 Jr	Houston, Tx.
49	Michael Willis		.6-0		 Sr.	Houston, Tx.
50	John Kimble	.LB			 Fr	Houston, IX.
51	Dale Clark	LB	.6-1		Fr	Miami, Fla.
52	Gerald Davis	.C	.6-2	218	 le .	Houston, IX.
53	Alonzo Cantu	.c			 Fr	Corpus Christi, Tx.
54	Melvin Labot	.c	.6-3	.222	 Jr	New Orleans, La.
55	James Hicks	.CLB	.6-1	.220	 	Corpus Christi, Tx.
56	Alvis Prince	.LB	.6-3	.215	 Jr	Houston, Tx.
57	Serwood Burkes	.LB	6-3	226	 Sr.	Houston, Tx.
58	Jesse Horace	.LB	.6-3	217	 Sr	Groveton, Tx.
59	Andra Gilliam	.LB	.6-2	208		Kileen, Tx.
64	Edward Jones	.G	.6-2		 Fr	Marshall, Tx.
66	Everett Gary	T	.6-3	264	 Fr	Houston, Tx.
67	Tommie Coleman	.T	6.3	240	 Sr	Jacksonville, Fla.
68	Sammy August	.T	6-3	.237	 Fr	Houston, Tx.
69	Keith Albury	T	691/	0.40	lr.	Nassau, Bahamas
70	Harold Norfleet	.T	.6-5 1/2	.262	 Soph	Baytown, IX.
71	Richard Bennett	.T	.6-3	.238	 C	Lamont, Fig.
72	multinew reague		63 1/2	241	 Jr	New Orleans, La.
74	Darrell Sammons	.T	.6-4	.243	 Sr.	. Tatum, Tx.
75	Gerald Holman	.T	.6-2 1/2	.276	 Sr	. Houston, Tx.
76	Samuel Singleton	.T	.6-31/2	.256	 Soph	Houston, Tx.
77	Kendal Clarke	.T	.6-1	.242	 Jr	Nassau, Bahamas
78	Jesse Nelson	.T	.6-3	.250	 Fr	. Chicago, Ill.
79	Moses King Stewart Williams				 	
80	Stewart Williams	.WR	.5-10	.167	 Fr	.Dallas, Tx.
. 81	Eugene Scott	.TE	.5-3	208	Soph	New Orleans, La.
82		.RB	5.7	145	Fr	Birmingham, Ala.
83		.DE	.6-2	.220	 Fr	Utah, Ala.
84			6-0	.173	Fr	Los Angeles, Co.
85			.5-11	.175	E-	Brookshire, TX.
86			.6-1	.219	 Soph	Dode City, Fla.
87			.5-11	.170	 	Dade City, ria.
89		WR		176	 Fr	Miami, Fla.
90			.6-4		Soph	.Houston, Tx.
91			.6-2	237	Fr	Chicago, Ill.
92	James Cowan		.6-1 1/2	.231		Utah, Ala.
93		T		267	Jr	Omoha, Tx.
94			.6-3	.218	Fr	Creamille Flg.
95			.6-5		Jr	Port Arthur, Tx.
	James Hunt	.DB	.6-0	177	 C.	Dallas, Tx.
					 	the second s

-16-

1978 PANTHER DEPTH CHARGE

OFFENSE

Split End — Tracy Jones — James Williams Left Tackle — Harold Norfleet — Keith Albury Left Guard — Gerald Holman — Tommie Coleman Center — Melvin Labat — Gerald Davis Right Guard — Sammy August — James Hicks Right Tackle — Everett Gary — Edward Jones Tight End — Bobby Barker — Eugene Scott Slot Back — Oscar Cooper — Tony Dunson Quarterback — Richard Warefield — Gary Nicholas — Ken Jones # 1 Fullback — Charles Weatherspoon — Michael Willis Kow Barker S Running Back — Steve O'Gilbert — Tony Coleman

DEFENSE Wentherspoord DArrell JACKS

CKY BryAST

End — James Cowans — Larry Jackson End — Richard Bennett — Milton Hall Tackle — Darrell Sammons — Kendall Clarke Sammy August Tackle — Matthew Teague — Bobby Stiggers Guard — Sammie Singleton — Bobby Stiggers Linebacker — Jesse Horace — Alvis Prince Linebacker — Cedric Melcher — Sherwood Burkes Cornerback — Robert Alexander — Charles Hawkins Cornerback — Adrian Thomas — James Herd — Hollis Seitt Safety — Andrew Winzer — Floyd Richardson Safety — John Leans — Ellwyn Dean Dow Zacham

Sammy August

1977 FOOTBALL STATISTICS

W FIH OF CH CH CH

(10 Games)

TEAM STATISTICS	PVU	Opponent
TOTAL FIRST DOWNS	136	153
RUSHING	80	105
PASSING	33	30
PENALTY	23	18
THIRD DOWN EFFICIENCY	54-168	34-136
TOTAL NET YARDS	2392	3720
Avg, Per Game	217.4	338.1
TOTAL PLAYS	778	707
AVG. PER PLAY	3.0	5.2
NET YARDS RUSHING	1617	2422
AVG. PER GAME	70.1	117.3
TOTAL RUSHES	589	530
Avg. Per Rush	2.73	4.5
NET YARDS PASSING	772	1291
Avg, Per Game	78.1	127.3
TACKLED/YARDS LOST	14-143	17-144
GROSS YARDS		
ATTEMPTS/COMPLETIONS	189-67	177-73
PCT, OF COMPLETIONS	35%	41%
HAD INTERCEPTED ·	20	15
PUNTS/AVERAGE	86-41.0	61
YARDS	3520	2130
PUNT RETURNS/AVERAGE	11-4.8	25-12.4
KICKOFF RETURNS/AVERAGE	40-21.3	36-17.1
MISC, RETURN/AVERAGE		
INTERCEPTIONS/AVG, RETURN	15-10.2	20-10
PENALTIES/YARDS	101-849	99-972
FUMBLES/BALL LOST	26-15	49-30
TOUCHDOWNS	23	43
RUSHING	20	25
PASSING	2	15
Returns	1	3
EXTRA POINTS/ATTEMPTS	10-23	35-43
FIELD GOALS/ATTEMPTS	2 of 6	4 of 6
TOTAL POINTS	156	307

SCORE BY PERIODS		1		2	_	3	4		To	tal
PVU OPPONENTS	36		-	i0 73	_	24	5		-	50
RUSHING		Att.		Yds.		Avg.		LG		TD
C. Weatherspn		133		518		3.9		21		2
Whiteside	-	108	_	344	-	3.2	+	12	_	2
Warfield	-	102		105	_	1.0	_	64	_	9
Solomon	_	21	_	97	_	4.6	_	40	_	1
Lee	-	13	_	42	_	3.3	-	8		0
Willis	-	6	_	17	_	2.8	-	-5	_	0
Coleman	_	1	_	12	_	12.	01	í	_	0
Hartfield		2		6	_	3.0	-	4		0
Cooper		1	_	1		1.0	_	1	_	0
Nicholas		9		-9		1.0	-	4		0
T. Weatherspi	1.	6	6	206		3.1	-	3	2	4
Gilbert	_	114	_	298		2.6	_	1	4	2
PVU TOTAL	-	589	_	161	7	2.7	-	6	14	20
OPP. TOTAL		530	_	242	2	46		F	1	25
FIELD GOALS	1	-19	i	20-29	3	80+39	40	-49		50+
PVU			1	-1			0.	2	0	1-1
	-		1	-1	0)-1				
OPP. TOTAL	11	-1	1	-1	12	2-3	0-	-1		

Procturbus		No.	,	rds.		Avg.	1	6	TD
RECEIVING	_	32	36			11.3	5	2	0
yland Gay		4	18			185	14		2
Weatherspoon	-	4		7		11.7	2	0	0
igene Scott	-	4		3		10.7	1	4	0
teve O' Gilbert	+	3		6		5.3	1	5	0
eorge Whiteside	-	2		13	T	24.5		5	0
obby Barker	-	2		24	t	12.0		5	0
scar Cooper	-	2	1	1	T	.5		3	0
al Lewis	-			34	+	2.8		34	0
. Weatherspoon	-	12	+	8	t	8.0		8	0
red Anderson	-	1	+		$^{+}$	1.5		3	0
thers	-	2	1	3	1	11.5	1	52	2
PVU TOTAL	-	67	17	72 291	+	17.		85	15
OPP. TOTAL	-	73	۰	Yds.	+	Avg.		LG	TD
INTERCEPTIONS	-	No.	+		+	17.	-	30	0
Indrew Winzer	-	3	+	52	+			40	0
lessie Horace		2	+	49	+	24.			0
larence Farmer		2	+	15	+	7.5		20	0
John Leans		2	+	7	+	3.5			
Michnel Brinson		1	+	20	+	20.		20	0
Sherwood Burkes		1	1	3	-	3.		3	0
Robert Alexander		1		0	-	0		0	0
Robert Alexander Team PVU		1		0		0)	0	0
	-		T	153	-	10.	0	40	10
PVU TOTAL	-	15	+		-	10		50	To
OPP. TOTAL	-	20	+	200	-	Avg		TB	L
PUNTING	-	No.	_	Yds.		_	-	1	6
Gary Nicholas		78		3,2		. 41		0	1
Richard Warfield		8		31	2	39		1	1
PVU TOTAL		86	-	3.5	28	41			
OPP. TOTAL	_	61	-	213	0	34		2	T
PUNT RETURNS	No.	FC	-	Yds.	+	Avg.	-	LG	
Micheal Long	6	-	_	11	+	1.		6	-
John Ieans	3	-		27	-	9.0		_11	-
C. Weatherspoon	1	-		8	-	8.		8	
Adrain Thomas	1	-		7		7.	0	7	13
ALCONTRACTOR AND A CONTRACTOR AND A CONT							_		-
PVU TOTAL	1	1 -		53	. 1	4.	8	11	-
OPP, TOTAL	20	5 -		312		12	<u>h</u>	4	
KICKOFF RETURNS	-	No		Yds.		Avg.		LG	1
T. Weatherspoon	-	1	_	377			.9	5	
Oscar Cooper		1		205		18	3.6	31	
Usear cooper			B	265		33	3.6	5	4
Tony Coleman	-		2	26		13	3.0		3
Hal Lewis					3		3.0		3
John Ieans		-	1		-	-			-
PVU TOTAL		4	0	851	+	2			
OPP, TOTAL		3	6	616	5	.1	7.1		
			T	DR TI	P	TDRt	FG	_	_
					2	0	0		0
SCORING	-		8						0
SCORING Richard Warfield			+			0	0		4
SCORING Richard Warfield T. Weatherspoon			4		2	0			-
SCORING Richard Warfield T. Weatherspoon C. Weatherspoon			4		2	0	1-	4	-
SCORING Richard Warfield T. Weatherspoon C. Weatherspoon Steve O. Gilbert			4 2 3		2	000	1-	4	0
SCORING Richard Warfield T. Weatherspoon C. Weatherspoon Steve O. Gilbert George Whiteside			4 2 7 2		0	0000	1-	4	0
SCORING Richard Warfield T. Weatherspoon C. Weatherspoon Steve O. Gilbert George Whiteside Jessie Horace			4 2 3 2 0		000	0 0 0 0 1	1-0	4 2 2 2	000
SCORING Richard Warfield T. Weatherspoon C. Weatherspoon Steve O. Gilbert George Whiteside			4 2 7 2 0 1		0000		1-000	4	00000
SCORING Richard Warfield T. Weatherspoon G. Weatherspoon Steve O. Gilbert George Whiteside Jessie Horace Joseph Soloman			4 2 3 2 0		200000		1-0000000000000000000000000000000000000	14	000000
SCORING Richard Warfield T. Weatherspoon C. Weatherspoon Steve O. Gilbert George Whiteside Jessie Horace Joseph Soloman Gary Nicholas			4 2 3 2 0 1		0000			2	
SCORING Richard Warfield T. Weatherspoon C. Weatherspoon Steve O. Gilbert George Whiteside Jessie Horace Joseph Soloman Gary Nicholas FYUI Safety			4 2 7 2 0 1 0		200000			14	000000
SCORING Richard Warfield T. Weatherspoon Steve O. Gilbert George Whiteside Jessie Horace Joseph Soloman Gary Nicholas FYUI Safety Warfield to M. Lee			423201000					222	
SCORING Richard Warfleld T. Weatherspoon C. Weatherspoon Steve O. Gilbert George Whiteside Jessie Horace Joseph Soloman Gary Nicholas FYUI Safety				20				4 2 2 2 2 2 2 2 2 2 2 2 2 2 2 2 2 2 2 2	

SACKS.Samuel Singleton (#3) Marlow Seals (2) Tames Cowang (12) Sherwood Burke (1) Mathew Barty (2) Mathew Teague (2)

PASSING	Att.	Comp.	Yards	Pct.	Avg./Att.	TD	Pct. TD	Int.	Pct. Int.
Richard Warfield	181	64	728	35%	16.4	2	.2	18	1.8
Gary Nicholas	3	2	47	66%	.2	0	0	1	0%
Kenneth Jones	2	1	-3	50%	.2	0	0	1	.1
Arnold Reveneulta	2	0	0	0%	.3	0	0	1	1
PVU TOTAL	189	67	772	35%		2	.2	20	1.8
OPP. TOTAL	177	73	1,291	40%		15	1.5	15	1.5

1977 ALL SWAC FOOTBALL TEAM

(Voted by SWAC Coaches)

OFFENSE - FIRST TEAM

POSITION	NAME	HT.	WT.	CLASS	SCHOOL
Split End	Carlos Pennywell	. 6-4	190	Sr	Grambling
Left Tackle	Louis Bullard	. 6-6	282	Sr	Jackson St.
Left Guard	Wayne Price	. 6-3		Sr	Grambling
Center	Clarence McMichael	6-2	240	Sr	TSU
Right Guard	Gregory Labot	5-11		Sr	Southern
Right Tackle	James Williams	. 6-3	260	So	. MVSU
Tight End	Mike Moore	. 6-0	215	Sr	Grambling
Flk	Robert Woods	. 5-9	164	Sr	Grambling
Quarterback		. 6-4	214	Sr	Grambling
Running Back					
Fullback	Don Colquit	6-2		So	TSU
Punter	John Standfield	. 5-9	165	Jr	MVSU

OFFENSE - SECOND TEAM

Split End	Ralph Staten	. 6-2		Sr	. MVSU
Left Tackle	Kevin Hardy	. 6-3		Sr	. JSU
	GERALD HOLMAN				
Center	Jeffrey Hudson	. 6-2 .			Grambling
Right Guard	Norris Jernigan	. 5-11	238	Jr	Jackson St.
Right Tackle	Scott Seifert	. 6-3		Jr	. TSU
Tight End	Ron Steele	. 6-41/2	195	Sr	Southern
Flk	Issac Betts	. 6-1	175	Sr	. Southern
Quarterback	Melvin Williams	6-21/2	190	So	. MVSU
Running Back	Lennis Lightfoot	. 6-0	180	So	. Alcorn
FULLBACK	CHARLES WEATHERSPOON	. 5-11	195	JR	. PRAIRIE VIEW

SWAC COACH OF THE YEAR: Eddie Robinson — Grambling SWAC PLAYER OF THE YEAR: Doug Williams.Grambling — Quarterback SWAC MOST OUTSTANDING OFFENSIVE PLAYER: Doug Williams SWAC MOST OUTSTANDING DEFENSIVE PLAYER: Jessie Griffin — Linebacker — Jackson

FIRST TEAM DEFENSE

POSITION	NAME HT	. W1	CLASS	SCHOOL
End	Russell Hall	3 23	1 : Sr	Grambling
Tackle	William Kinnard	5 26	0 Jr	MVSU
Tackle	Nathaniel Besaint	5 26	5 Sr	Southern
END	JAMES COWANS	3 23	5 JR	. PRAIRIE VIEW
Linebacker	Jessie Griffin	3 22	2 Sr	Jackson St.
Linebacker	John Thomas	23	0 Sr	Alcorn
Linebacker	Calvin Bates 5-	11 22	7 Sr	Grambling
Back	Charles Williams	18	3 Sr	Jackson
Back	Derrick Battle	11 18	0 Sr	MVSU
Back	Jacque Johnson	321	8 Sr	TSU
Back	Charles Stewart) 19	5 Sr	Southern

SECOND TEAM DEFENSE

End.		
Tackle	Oliver Barrett	
Tackle	Cecil Cleveland	
End	Henry Bradley	
Linebacker	McKinley Barnes	
LINEBACKER	JESSE HORACE	225 JR PRAIRIE VIEW
Linebacker		205 Jr MVSU
Back	Leroy Paul	
Back	Charles Johnson	170 Jr Grambling
BACK	ADRIAN THOMAS	180 JR PRAIRIE VIEW
Back	Rickey Cameron	175 Sr Jackson

-19-

Player		Rushes	Yards	Carry	Ava.
Don Colquitt	TSU	 177		51	82.0
Ricky Patton	Jackson	 	640	5.6	64.0
Charles Commer	TSU	 	590	6.4	53.6
John Newton	Grambling	 	562	4 9	51.0
Randolph Knighten	Southern	 100	553	5.5	50.2
Charles Weatherspoon	PVU	 	518	3.8	47.0
Keith Baker	TSU	 155	517	3 3	47.0
Hendry Bush	Miss. Valley	 			

PASSING

Player	School	Game	Att.	Comp.	Int.	Comp. Pct.	Net	_	Game
Doug Williams	Grambling	11	1.1			FCI.	Yds.	TD	Ava
Doug Williams	. or unibility	(****11)	****II		18		3286		298 7
	AICOTTISTUTE	10	160	40	10	075	000		
Willie Outlaw	Alcorn State			00			. 828	4	82.8
	Fruirie view	11	101	6.4	10				
Keith Baker Tony Harris	TSU	11	00	00			4/5	· · · · 4 ·	. 40.1
Tony Harris	Inchase		09	23	0.		461	4	. 41.9
Tony Harris	JUCKSON	11	67	33	8.		. 259		23 5

Dimension	1	TOTAL	OFFENSE			Net	Game
Player	School	Game	Plays	Rush	Pass	Yard	Avg.
Doug Williams	Grambling.		377	57	220/		
Melvin Williams	Miss Valley	10			3286	3229	293.5
	TCI1	10		206	1552	1346	149.5
			244		461	978	88.9
	. 130		177	000			82.6
	AICOITI		165	-13	020	015	
						833	75.7
Ricky Patton	Alcorp		144	640	0	640	
Lennis Lightfoot		10	160	623	0	623	62.3
	. 100		00	200		590	53.6
Randolph Knighten	Southorn			562	0	562	
Randolph Knighten	soomern		100	553	0	553	50.2

PASS RECEIVING

Player Michael Moore	School		TD's	Yds. Per Catch 18.5
Waylan Gay	Prairie View		4.	
Ralph Stanten	Miss Valley			
Robert Wood	Grambling	494	2.	
Chris Holloway	Alcorn			
Donald Doaty	Miss Vallow			
Darrell Casey	. TSU	472	0.	
			4.	

SCORING LEADERS

Players	School				Total
Robert Woods	Grambling	TD	Pat	FG	Points
Michael Moore	Grambling.	14	0	0	
Leith Baker	TSU		0	0	
Ricky Banks	Miss Valley	9	0	0	.54
Kichara Warefield	Prairie View		0	0	
noy narain .	lackson		0		48
KICKY Patton	lackson	· · · · · · · · · · · · · · · · · · ·		7	
Iravis weatherspoon	Prairie View		0	0	. 42
Don Colquitt	Prairie View	6	0		
	.TSU	6	0	0	

1977 OFFICIAL FOOTBALL STATISTICS SOUTHWESTERN ATHLETIC CONFERENCE

		PUN	TING			
Player	School	Game	No.	Yds.	Avg.	Blocking
John Stanfield	. Miss. Valley					0
Gary Nicholas						1
James Perryman	Alcorn		72 .			2
Arthur Phillips	Jackson					0
Otis Drew	. Southern					0
Steve Goins	. Grambling					0
Fred Harmon	TSU	11	50 .			3
		INTERCEPT	IONS			
layer	School	Game	No.	Yards	TD's	IPG.
LeRoy Paul						
Charles Johnson						
	Jackson					
arry Harden		10				
0. W. Owens			5	20		
Jessie Griffin						
Ricky Cameron				Carlored to to the second		
Jac Johnson						
Juc Johnson						
		TEAM TOTAL	OFFENSE			
	6				Avg. Per	Game
School	Game Plays	Rush	Pass	Total	Try 7.0	Avg.
Grambling						
Prairie View					5.2	338.1
			1938		4.6	293.5
			. 1803			
Jackson			489		4.3	267.0
Southern			967	2509	3.7	
		TEAM TOTAL	DEFENSE			
					Avg. Per	Game
School	Game Plays	Rush	Pass	Total	Try	Avg.
Jackson		746	1526 .			206.5
Miss. Valley					3.4	
TSU		3 1349 .	1342 .			
and the second s			1450 .			
Grambling			1430 .			
					4.0	
Grambling Southern			1395 .		4.0	

SEASON STANDINGS

SWAC STANDINGS									
Team	W		. т	Pct.	Team	W	L	Т	Pct.
Grambling	10	1	0		Grambling	.6	0	0	1.000
Jackson									
TSU									
Miss. Valley									
Southern	3	7	1		Alcorn	. 2	4	0	
Prairie View	3				Southern	.1		1	250
Alcorn	3	8	0		Prairie View	.1	5	0	166

MEET THE LETTERMEN



27-OSCAR COOPER-RB-6-0-185-SO-1L-Houston, Texas. PVU: Has good break away speed. Played on Kickoff return team, most of freshman year. Will be battling for starting job.

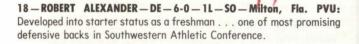
74 - RICHARD BENNETT - DE - 6-4 - 250 - 3L - SR - Monticello, Fla. PVU: Has developed into one of the best defensive linemen in college football. Is a candidate for the Lombardi Award as College's best defensive lineman Moved into starting lineup as a freshman when he was named NAIA All District, NAIA All Texas and honorable mention UPI All American his 99 tackles and 5 quarterback sacks were second best on the team his freshman year . . . As a sophomore he made 101 tackles, sacked the guarterback 6 times and was named NAIA All District, and honorable mention AP and Sporting News All American . . . Was named Panthers Most Outstanding defensive player

as a freshman . . . Just as fearsome against the run as he is rushing the passer ... has 4.7 speed in the 40. Panther coaches call him the Six Million Dollar Man. HIGH

SCHOOL: Was an All District performer at Jefferson, PERSONAL: He is the son of Mr. and Mrs. Frank Bennett whose address is Rt. 1, Box 210 ..., Was born December 28, 1956.

Texas. Has been hampered with injuries, but has developed into a versatile performer ... Was used at tightend in spring practice, where he may see a lot of action. HIGH SCHOOL: Was an all District performer at Houston Furr. PERSONAL: He is the son of Mr. and Mrs. Samuel Burke Born December 1, 1952.

57 - SHERWOOD BURKES - LB - TE - 6-2 - 210 - 2L - SR - Houstong,









MEET THE LETTERMEN



67—TOMMIE COLEMAN—OG—DE—6-2—220—2L—SR—Jackson, Florida. PVU: After sitting around on the wings on offense Tommie was moved to defense when injuries struck most of the regulars. Tommie performed on defense and has coaches looking at him as a mainstay. HIGH SCHOOL: Played at Robert E. Lee. **PERSONAL:** He is the son of Mr. and Mrs. Conrad Allen, who reside at 734 W. State St., Jacksonville, Flroida. Phone number is 904-355-9715. 58 — JESSE HORACE — LB — 6-2 — 230 — 3L — ST — Groveton, Texas. PVU: One of the premier linebackers in the Southwestern Athletic Conference, where he was named to Coaches All SWAC team last season . . . his reckless attacks on ball carriers makes him one of most feared men in SWAC . . . should be named to All American Team. HIGH SCHOOL: Was an All-District choice at Groveton . . . led district with catches as a tightend. PERSONAL: He is the son of Mr. and Mrs. Albert Horace, Rt. 1, Box 173-A, Groveton . . . Phone No. is 214/678-4345. Born January 18, 1956.



92 — JAMES COWANS — 6-3 — 237 — 3L — DE — SR — Eutaw, Alabama. PVU: Led Southwestern Athletic Conference with 12 quarterback sacks . . . Was named to coaches All SWAC First Team. UPI honorable mention All American, Sporting News honorable mention All American, Houston Sportscasters and Sportswriters, PVU Outstanding Player . . . Named winner of I. T. Hunter Memorial Award as PVU Athlete of the year . . . A strong candidate for Lombardi Award . . . James gets a bang out of massacring quarterbacks, which he did 12 times last season . . . his route is also intimidating runners with brute strength . . . made 117 tackles last season, covered 3 fumbles and blocked 2 punts . . . has 4.6 40 speed. HIGH SCHOOL: Earned three football letters and

I basketball letter at Eutaw High School . . . Was team's MVP his last two years in football. Played defensive end, offensive tackle and middle linebacker. Was All Ditrict, also. **PERSONAL:** Physical Education Major. He is the son of Mr. and Mrs. James Cowan. Their address is P. 0. Box 302, Eutaw, Alabama. Phone No. 372-4826.

-24-



52 – GERALD DAVIS – C – 6-2 – 215 – 1L – SO – Houston, Texas. PVU: Was a part-time starter most of last season . . . has potential of being one of top centers around. Started several games when starter Melvin Labat was injured.

75 — GERALD HOLMAN — OT — 6-1 — 250 — SR — 3L — Houston, Texas. PVU: One of the best offensive lineman in college. Blocks on run and pass with equal facility. Has good speed... 5-0 in 40... was named to SWAC Coaches All SWAC team last season. All American Candidate. HIGH SCHOOL: Was an All District and All City performer at Jessie Jones. PERSONAL: Born November 4, 1956. Holman resides at 5001 Chennault, in Houston. 25—JOHN IEANS—DB—6-0—185—1L—Houston, Texas. PVU: Came to PVU out of Houston Sterling as a wide receiver . . . was moved to defensive back where he has proven to be a mainstay. Could have best year ever — Very dedicated player. HIGH SCHOOL: Was a cornerback at Sterling High School in Houston. PERSONAL: Sociology major. Born May 5, 1957 in Plymouth, Massachusetts. Son of Mrs. E. J. Jackson who resides at 4302 Kelling. Phone 713/434-1362.



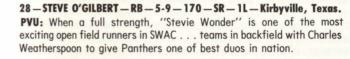
54 — MELVIN LABAT — C — 6-2 — 230 — 2L — SR — New Orleans, Louisiana. PVU: Has blossomed into one of the real fine centers in SWAC . . . is ready to earn All Star honors . . . pitches for Panther baseball team. HIGH SCHOOL: Was a star performer at John F. Kennedy. PERSONAL: He is the son of Mr. and Mrs. Eric Brown, who reside at 1968 Hope . . . Phone Number 504-947-6797 . . . Business Major . . . Born August 7, 1956.

95 – LARRY JACKSON – DE – 6-7 – 235 – 1L – JR – Port Arthur. Texas. pvu; Larry Jackson earned his reputation last year dissuading quarterbacks from sending backs on excursions around his end . . . He teams with Cowan, Bennett and Bobby Siggers, to give Panthers one of the most feared front lines in SWAC . . . Jackson made the big play in the Panthers 14-6 win over National ranked Alcorn when he covered a fumble in the end zone to score one of PV's touchdowns. **HIGH** SCHOOL: Was a standout for coach Joe Washington's Bumble Bee team that went 13-1 his senior year. **PERSONAL:** He is the son of Mr. and Mrs. Curry Jackson, who reside at 800 East 12th St., Port Arthur. Phone No. is 713/982-8064. Born January 14, 1957 in Port Arthur. Mechanical Engineering Major.



MEET THE LETTERMEN

48 – JEROME HERD – DB – 6-0 – 185 – JR – 1L – Houston, Texas. PVU: Has been vital asset to team in the secondary as well as on specialist teams. **HIGH SCHOOL:** Was a tightend at Jessie Jones in Houston, where he earned two letters. **PERSONAL:** Physical Education Major. He is the son of Mr. and Mrs. Willie Herd, who reside at 11215 Rockford in Houston. Phone number is 713/733-7618.





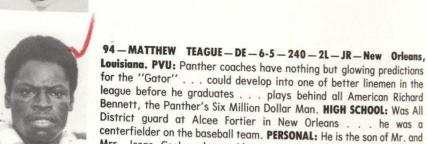
Year	Games	Carries	Yards	G.A.	TD's
1976	1	5	9	9.0	0
1977	11	114	298	27.0	2

91 – CEDRIC MELCHER – LB – 6-0 – 185 – SR – 3L – Houston, Texas. PVU: Hasn't lived up to expected potentials because of nagging injuries . . . appears to have shortened injury jinx and ready to shake up the opposition . . . HIGH SCHOOL: Was an All-District performer at Eisenhower. PERSONAL: He is the son of Mr. and Mrs. P. A. Melcher of 12818 Mosielee . . . phone number 447-4670Born August 30, 1957.



56 — ALVIS PRINCE — LB — ST — 6-3 — 230 — JR — 1L — Houston, Texas. PVU: Has gained over 15 pounds since last season. Will be tried at defensive tackle. Has good talent and could develop into a steady performer.

70 — HAROLD NORFLEET — DT — 6-5 - 265 - S0 - 1L — Baytown, Texas. PVU: Panther head coach Hoover Wright wasted little time inserting Norfleet into the starting lineup at offensive tackle, where Norfleet performed with reckless abundance. Panther coaches feel he could be a super star. HIGH SCHOOL: Was a two sport letterman at Sterling. 74 – DARRELL SAMMONS – DE – 6-4 – 240 – SR – 1L – Tatum, Texas. PVU: Is developing into one of the fine defensive ends on the team . . . moved into starting lineup sophomore year. HIGH SCHOOL: Was All East Texas at Tatum High School where team went to bi-District playoff. PERSONAL: He is the son of Mr. and Mrs. Carrie Sammons of Route 1, Box 235, Tatum, Texas. He was born March 27, 1956 at Longview, Texas. Phone number is 214/947-2592. He is a Business Administration Major.



Mrs. Issac Cook, who reside at 2413 Milah. Phone number is 504/981-8998...Born October 22, 1958. Physical Education Major.

11—GARY NICHOLAS—QB—6-1—180—AR—1L—Dallas, Texas. PVU: Was named team most valuable player by coaches . . . was second leading punter in Southwestern-Athletic Conference last season . . . has punts over 60 yards . . . also kicked winning field goal in Panthers 3-0 win over MVSU.

-26-

MEET THE

78 – BOBBY STIGGERS – DT – 6-4 – 250 – 2L – JR – Omaha, Texas. PVU: Was named by Panther coaches as Most Outstanding freshman...

Panther coaches don't like to go overboard in praising a player, but Stigger's supremacy this season will likely prove indisputable. **HIGH** SCHOOL: Was an all district choice at Paul Pewitt in Omaha. **PERSONAL:** He is the son of Mr. and Mrs. Willie Stiggers, Box 930... Phone number 214/884-2209...Born October 14, 1957... Agriculture Education Major.



76 — SAMUEL SINGLETON — DG — 6-2—215—S0—1L—Houston, Texas. PVU: Was moved from offense to defense where his performance made him a permanent fixture on defense. HIGH SCHOOL: Played his high school football at Sterling.



24 – ADRIAN THOMAS – DB – 5-11 – 175 – 3L – SR – Houston, Texas PVU: "A. T." as he is called by teammates is set for his third campaign of head knocking . . . he has the instinct and a genuine liking for the job . . . he can defend on zone and man-to-man coverage with equally facility . . . as a freshman he swiped 5 interceptions and after word was whispered around SWAC about his secondary provis opponents stayed away from him which resulted in only 3 interceptions last season . . . a bonafide All American candidate. **HIGH SCHOOL**: Worthing head coach Johnny People calls Adrian "one of his better athletes." He was all city and all district. **PERSONAL:** He is the son of Mrs. Willie Thomas who resides at 4218 Davenport in Houston . . . Phone number is 733-1342 . . . Born January 17, 1957 . . . Industrial Education Major.

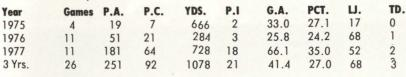


49 — MICHEAL WILLIS — RB — 6-0 — 180 — 2L — SR — Houston, Texas. PVU: Mike "Road Runner" Willis is runner of the first magnitude

uses his speed, finesse and desire to break loose for spectacular runs. . . in his first game and on his first carry against SWT State last season he broke up the middle and wiggled to the open field for a spectacular 24 yard TD. **HIGH SCHOOL:** Was a standout at McWilliam. **PERSONAL:** He is the son of Mrs. Ethel Willis of 2225 Hamilton . . . Phone number is 448-2591 . . . Born May 16, 1956 . . . Accounting Major.

LETTERMEN =

15 – RICHARD WAREFIELD – QB – 6-3 – 180 – 31 – SR – Crokett, Texas. PVU: Made his presence known as a freshman green out of high school when he entered game against SWAC power Jackson State and completed 7 straight passes . . . even though he is a gifted passer, he is a super runner . . . was fifth leading passer in SWAC last season with 718 yards . . . is Panthers eight all time passer with 1078 yards and needs 671 yards to move into fourth place behind David Webster who has 2201 . . . has 68 yard TD run against SWTS . . . HIGH SCHOOL: Was an all district performer at Crockett High where he threw 14 TD passes as a senior . . . Was also an Outstanding baseball player . . . PERSONAL: He is the son of Mrs. Willie Delone who resides at 109 Amanda, Crockett. Phone number is 544-8749 . . . Born November 27, 1956. Business Major.



33—CHARLES WEATHERSPOON—RB—5-11—195—SR—3L—Pineland, Texas. PVU: Weatherspoon's running tactics hold promise for explosive pyroutechnics . . . enthusiastically around the Southwestern fine receiver and bloocker . . . last season gained 518 yards, which was fifth best in the Southwestern Athletic Conference despite missing 5½ games . . . is fifth Panther player since 1964 to gain over 500 yards in a season . . . the 1977 All SWAC selection rushed for 140 yards against UAPB . . . HIGH SCHOOL: Was an all district and All-State fullback at West Sabine's 1974 district playoff team that posted a 12-1 record . . . rushed for 185 yards and passed for 92 in district game . . . PERSONAL: He is the son of Mr. and Mrs. Charles Weatherspoon, P. 0.



Box 235, Pineland . . . Phone number is 584-2144 . . . Born May 6, 1956 in Virginia . . Recreation Major.

Year	Games	Carries	Yards	G.A.	TD's
1975	7	54	193	27.6	0
1976	11	62	225	22.5	1
1977	51/2	133	518	86.6	2
	231/2	249	936	37.5	3
WEATHERSE	POON STATISTICS				

MEET THE LETTERMEN



43 - ANDREW WINZER - DB - 6-3 - 180 - JR - 1L - Houston, Texas.

PVU: The lanky Junior is groomed to be one of Panthers finest defensive backs since Billion Lee . . . was a member of Panther track team freshman year . . . one of fastest players on the team . . . could put it all together . . . **HIGH SCHOOL:** Was an all City Cornerback for Coach Luther Booker at Yates . . . **PERSONAL:** He resides in Houston at 7021 Andrew . . . was born in Louisiana in 1952 . . . Business Major.



A LOOK AT THE OPPONENTS





JACKSON STATE at Jackson, Mississippi

7:30 p.m.

September 16th

TIGER FACTS

Location: Jackson, Mississippi Enrollment: 8,000 Nickname: Tigers Colors: Blue and White Stadium: Memorial (46,000) **Conference:** Southwestern Athletic Athletic Director: Dr. Walter Reed SID: Sam lefferson - Phone: 601-968-2273 Head Coach: W. C. Gorden (Tennessee State) 1 year 9-4 Assistant Coaches: Melvin Pete, Houston Markham, Tommy Williams, Sylvester Collins

Last Season — Overall 8-3, Conference 5-1, Finish 2 Letermen: Lost 19, Starters Lost 14, Lettermen Ret. 47, Starters Ret. 12

SERIES HISTORY (12-11-2)

1953, PV, 61-0	1959, PV, 52-6	1965, Tied, 7-7	1971, PV, 13-12
1954, PV, 26-6	1960, PV, 24-12	1966, JS, 14-7	1972, JS, 16-3
1955, PV, 31-6	1961, JS, 21-14	1967, JS, 19-6	1973, JS, 32-7
1956, JS, 20-12	1962, JS, 41-7	1968, PV, 10-8	1974, JS, 67-7
1957, PV, 22-7	1963, PV, 28-12	1969, PV, 21-13	1975, JS, 49-13
1958, Tied, 4-4	1964, PV, 36-13	1970, PV, 14-7	1976, JS, 14-3
			1977, JS, 27-2

1977 RESULTS

OPPONENT	JSU	OPP			
Alabama State University	17	6	Sept.	2	at Alabama State Univ.
Tennessee State Univ.	7	17		9	at Tennessee State Univ.
Prairie View Univ.	27	2		16	Prairie View Univ.
UA/Pine Bluf	31	0		23	Miss. Valley State Univ.
Southern Univ.	38	0			OPEN
Grambling State Univ.	7	34	Oct.	*7	Univ. Arkansas/Pine Bluff
Bethune/Cookman College	3	10		14	at Southern Univ/Baton Rou
Texas Southern Univ.	10	0		21	at Grambling State Univ.
Morgan State Univ.	31	14			Bethune-Cookman College
Alcorn State Univ.	23	16	Nov.	4	Texas Southern Univ.
				11	at Morgan State Univ.
				18	at Alcorn State University

1' 1978 SCHEDULE

11	at Morgan State Univ.
18	at Alcorn State University
25	

Univ/Baton Rouge

*Homecoming

September 23rd

SOUTHERN at Baton Rouge, Louisiana

6:30 p.m.

JAGUAR FACTS

Location: Baton Rouge, Louisiana Enrollment: 10,000 Nickname: Jaguars Colors: Blue and Gold Stadium: Conference: Athletic Director SID: Bennie Thomas, Phone (504) 771-4142 Head Coach: Cass Jackson (Tem. St.)

Assistant Coaches: Lonnie Julis, Lee Calland, Greg Thompson, Jim Colbert, Ike Keifer

Lettermen Lost 35, Starters Lost 17, Lettermen Ret. 20, Starters Ret. 5 SERIES HISTORY (20.21.2)

	SERIE	SHISTORI	(20-21-3)
1930, PV, 13-0	1944, PV, 6-0	1955, PV, 21-19	1966, SU, 35-0
1933, PV, 14-0	1945, SU, 46-6	1956, PV, 24-6	1967, PV, 20-3
1934, SU, 7-0	1946, SU, 35-0	1957, SU, 18-13	1968, SU, 26-0
1935, Tied, 6-6	1947, SU, 44-12	1958, PV, 14-10	1969, SU, 13-6
1936, PV, 13-0	1948, SU, 19-0	1959, SU, 20-7	1970, Tied, 13-13
1937, PV, 13-7	1949, SU, 39-0	1960, PV, 23-15	1971, PV, 21-3
1938, SU, 20-12	1950, SU, 3-0	1961, SU, 24-7	1972, SU, 20-7
1939, PV, 13-0	1951, Tied, 0-0	1962, PV, 34-14	1973, SU, 9-0
1940, SU, 7-2	1952, PV, 31-6	1963, PV, 36-0	1974, SU, 34-7
1941, PV, 19-7	1953, PV, 20-0	1964, PV, 36-16	1975, SU, 26-0
1942, PV, 24-0	1954, PV, 20-13	1965, SU, 28-13	1976, SU, 7-6
			1977, SU, 46-6

1977 RESULTS

1978 SCHEDULE

OPPONENT	SU	OPP.			
Tuskegee Institute	13	7	Sept.		at Tuskegee Institute
Texas Southern	14	14		16	at Texas Southern
Prairie View	46	6			Prairie View A&M
Miss. Valley	13	35		30	Mississippi Valley
Bishop College	28	3	Oct.	7	Alabama State
Jackson State	0	38			Jackson State
Alcorn State	0	23			at Alcorn State
Tennessee State	7	15			at Tennessee State
Howard University	16	26	Nov.	4	Howard University
Grambling	20	55		11	Florida A&M
				25	at Grambling State

GRAMBLING at Beaumont, Texas

7:30 p.m.

TIGER FACTS

Location: Grambling, Louisiana Enrollment: 4,000 Nickname: Tigers Colors: Black and Gold Stadium: Memorial (18,000) Conference: Southwestern Athletic Athletic Director: Eddie Robinson

Sid: TBA — (318)247-8345

Head Coach: Eddie Robinson (Leland College) 41 yrs. 264-86-11 Assistant Coaches: Melvin Lee, Fred Collins, Ernest Sterling, Ed Stevens, James Robinson

Last Season — Overall 10-1, Conference 6-0, Finish 1st Lettermen Lost 12, Starters Lost 9, Lettermen Ret. 25, Starters Ret. 13

SERIES HISTORY (11.17.1)

1946, PV, 16-6	1955, Gr., 26-7	1962, Gr., 23-15	1969, Gr., 58-25
1947,	1956, Gr., 46-0	1963, PV, 28-7	1970, Gr., 57-6
1948, Gr., 34-12	1957, PV, 25-14	1964, PV, 22-14	1971, Gr., 30-7
1949, Gr., 14-13	1958, PV, 44-6	1965, Gr., 44-7	1972, Gr., 36-0
1950, PV, 40-7	1959, PV, 35-6	1966, Tied, 10-10	1973, Gr., 37-12
1952, PV, 25-13	1960, Gr., 26-0	1967, Gr., 13-10	1974, Gr., 61-0
1953, PV, 32-0	1961, Gr., 34-14	1968, Gr., 22-14	1975, PV., 2-0
1954, PV, 26-19			1977, Gr., 70-7

1977 RESULTS

OPPONENT	GR	Орр	1978 SCHEDU
Alcorn	42	17	Alcorn
Morgan	35	19	Morgan
Prairie View	70	7	Prairie View
Tennessee State	8	36	Tennessee State
Mississippi Valley	42	21	Mississippi Valley State
Jackson State	34	7	Jackson State
Texas Southern	28	14	Texas Southern
Langston Univ.	65	0	Langston Univ.
Norfolk	48	12	South Carolina
Southern Univ.	55	20	Southern Univ.
Temple Univ.	35	32	Florida A&M

September 30th

ULE

October 7th

SOUTHWEST TEXAS STATE at San Antonio, Texas

7:30 p.m.

BOBCAT FACTS

Location: San Marcos, Texas Enrollment: 14,670 Nickname: Bobcats Colors: Maroon and Gold Stadium: Evans (7,800) Conference: Lone Star Athletic Director: Bill Miller Sid: Gordon McCullough — Phone (5]2) 245-2263 Head Coach: Bill Miller (SWT), 80-47-3 Assistant Coaches: Don Forester, Bill Thornton

Last Season — Overall 5-4-0, Conference 5-2-0, Finish third Lettermen Lost 0, Starters Lost 0, Lettermen Ret. 20, Starters Ret. 13

SERIES HISTORY (2-0)

-35-

1976, PVU, 45-25 1977, PVU, 19-7

1977 RESULTS

OPPONENT	SWT	Орр	Sept.
Texas Lutheran	13	21	
Howard Payne	21	13	
Prairie View	7	19	Oct.
Sam Houston	5	16	
S. F. Austin	9	14	1
East Texas	20	34	1
Angelo State	23	20	Nov.
Abilene Christian	30	36	A PRIMA
Texas A&I	10	21	1

1978 SCHEDULE

Sept.	2	at Southeastern Louisiana
	9	Texas Lutheran College
	30	Howard Payne University
Oct.	7	at Prairie View A&M Univ.
	14	at Sam Houston State Univ.
	21	Stephen F. Austin Univ.
	28	at East Texas State Univ.
Nov.	4	Angelo State University
		Abilene Christian Univ.
	18	at Texas A&I Univ.

TEXAS LUTHERAN at Prairie View

1:30 p.m.

October 14th

BULLDOG FACTS

Location: Seguin, Texas Enrollment: 1097 Nickname: Bulldogs Colors: Black and Gold Stadium: Matador (9,000) Conference: Independent (football only) Athletic Director: Ray Katt Sid: M. H. Alderson (512) 379-4164 Head Coach: Dan Knight Assistant Coaches: Ray Katt, Verl Weatergard, John Lamme, Larry Spurgeon

Last Season — Overall 4-6, Conference 0, Finish 0 Lettermen Lost 0, Starters Lost 0, Lettermen Ret. 30, Starters Ret. 13

SERIES HISTORY (2-4)

1970, TL, 10-3	1972, PV, 2-0	1976, TL, 48-14
1971, PV, 16-7	1975, TL, 28-3	1977, TL, 19-14

1978 SCHEDULE

- Sept. 9 at Southwest Texas State
 - 16 Howard Payne Univ.
 - 23 at Central State Univ.
 - 30 Sam Houston State Univ.
- Oct. 14 at Prairie View A&M Univ.
 - 21 Cameron State Univ.
 - 28 Southwestern Oklahoma State
 - 4 at Bishop College
 - 11 at Eastern New Mexico State

Nov.

October 21st

BISHOP COLLEGE at Dallas, Texas

7:30 p.m.

TIGER FACTS

Location: Dallas, Texas Enrollment: 1800 Nickname: Tigers Colors: Blue and White Stadium Conference: Independent Athletic Director: Dwight Fisher Sid: John Lark, 372-8226 Head Coach: Raymond Johnson Assistant Coaches:

Last Season — Overall 2-8, Conference 0, finish 0 Lettermen Lost 12, Starters Lost 12, Lettermen Ret. 36, Starters Ret.

SERIES HISTORY (30-10-1)

1923, Bishop, 22-0	1933, PV, 25-0	1953, PV, 40-19	1968, Bishop, 13-0	
1924, Bishop, 6-0	1934, Tied, 0-Q	1954, PV, 53-0	1969, Bishop, 36-21	
1925, Bishop 13-3	1935, Bishop, 19-0	1955, PV, 60-0	1969, PV, 20-2	
1926, PV, 27-0	1937, PV, 14-0	1961, PV, 20-2	1970, PV, 29-26	
1927, PV, 20-7	1938, PV, 31-19	1962, PV, 23-0	1972, PV, 14-10	
1928, Bishop, 26-6	1940, PV, 12-7	1963, PV, 53-14	1973, PV, 25-3	
1929, Bishop, 14-6	1941, PV, 18-7	1964, PV, 28-14	1974, Bishop, 21-14	
1930, PV, 20-0	1950, PV, 6-0	1965, PV, 19-0	1975, PV, 14-13	
1931, PV, 26-0	1951, PV, 72-0	1966, PV, 16-10	1976, PV, 22-14	
1932, PV, 23-0	1952, PV, 58-0	1967, PV, 31-7	1977	

1978 SCHEDULE

Sept. 2 MLSU

- 9 Ouchata
- 16 S. Arkansas
- 23 Langston
- 30 at S. Eastern
- Oct. 14 at Texas Southern
 - 21 Prairie View

4 Texas Lutheran

37-

28 at Alcorn

Nov.

11 at Univ. Arkansas/Pine Bluff

MISSISSIPPI VALLEY at Itta Bena, Mississippi

1:30 p.m.

October 28th

DELTA DEVIL FACTS

Location: Itta Bena, Mississippi Enrollment: 3110 Nickname: Delta Devils Colors: Green and White Stadium: Magnolia (5,000) Conference: Southwestern Athletic Athletic Director: Davis Weathersby SID: Chuck Prophet Head Coach: James Thomas (Mississippi Industrial) Assistant Coaches: Ben McGee, Roy Jordan, Elijah Moore, Charles Barron, Percy Thornton

Last Season — Overall 5-5-0, Conference 2-4-0, Finish 4 Lettermen Lost 8, Starters Lost 4, Lettermen Ret. 35, Starters Ret. 18

SERIES HISTORY (9-5-0)

1958, PV, 59-19	1968, PV, 19-7	1972, PV, 9-6	1976, MVSU, 19-12
1959, PV, 36-0	1969, PV, 12-10	1973, MVSU, 13-6	1977, PV, 2-C
1966, PV, 17-8	1970, PV, 38-17	1974, MVSU, 30-7	
1967, PV, 14-13	1971, MVSU, 37-7	1975, MVSU, 27-2	6

1977 RESULTS

MVSU-27-Bishop-10 MVSU-55-Lincoln-0 MVSU-12-UAPB-9 MVSU-13-Jackson-37 M V S U - 3 5 - S o u th e r n - 1 3 MVSU- 8-Langston-34 MVSU-21-Grambling-42 MVSU-23-Texas Southern-35 MVSU-0-Prairie View-3 MVSU-12-Alcorn-10

1978 SCHEDULE

9- 2-78	Bishop College	Dallas, Tx.
9- 9-78	Kentucky State	Frankfort, Ky.
9-16-78	Univ. Arkansas/Pine Bluf	fPine Bluff, Ak.
9-23-78	Jackson State	Jackson, Ms.
9-30-78	Southern University	Baton Rouge, La
10- 7-78	Langston University	Itta Bena, Ms.
10-14-78	Grambling State	Itta Bena, Ms.
10-21-78	Texas Southern Univ.	Houston, Tx.
10-28-78	Prairie View (Homecoming)Itta Bena, Ms.
11- 4-78	Alcorn State Univ.	Itta Bena, Ms.

November
4thUNIVERSITY OF
ARKANSAS PINE BLUFF

GOLDEN LION FACTS

Location: Pine Bluff, Arkansas Enrollment Nickname: Golden Lions Colors: Black and Gold Stadium: Pumphrey (5,000) Conference: Independent Athletic Director: Lewis Coleman SID: Carl Whimper, 535-6700 Head Coach: James Shaw Assistant Coaches: James Blockwell, Brownski Towns, Fred Ambler, Charles Cleaver

Last Season — Overall 5-5, Conference 0, Finish 0 Lettermen Lost 9, Starters lost 2, Lettermen Ret. 45, Starters Ret. 20

ALCORN STATE at Prairie View, Texas

1:30 p.m.

November 11th

BRAVE FACTS

Location: Lorman, Mississippi Enrollment: 3,000 Nickname: Braves Colors: Purple and Gold Stadium: Henderson Field (10,000) Conference: SWAC Athletic Director: Marino Casem SID: August Howard, (601) 877-3762 Head Coach: Marino Casem Assistant Coaches: Ocie Brown, Jack Spinks, James Brooks, Dennis Thomas, Elijah

Brown, Willie McGowan

Last Season — Overall 3-8, Conference 2-4, Finish 6 Lettermen Lost 10, 'Starters Lost', Lettermen Ret. 15, Starters Ret.

SERIES HISTORY (10-11)

1929, PV, 6-0	1962, PV, 59-7	1967, Alcorn, 46-21	1972, Alcorn, 13-0
1930, PV, 24-6	1963, PV, 44-20	1968, Alcorn, 17-3	1973, Alcorn, 44-0
	1964, PV, 44-0		1974, Alcorn, 48-0
	1964, PV, 17-14	1970, Alcorn, 27-3	1975, Alcorn, 15-0
		1971, Alcorn, 33-13	1976, PV, 14-6
	,,,,,,,,,,,,,,,,,,,,,,,,,,,,,,,,,,,,,,,	177177100111700 10	1977,

1977 RESULTS

1978 SCHEDULE

OPPONENT	ASU	Opp.	Sept.	2	Open
Central Michigan	7	39		9	at Grambling State Univ.
Grambling State	17	42			at Alabama State
Alabama State	15	7		23	at Central Michigan
Florida A&M	15	28			at South Carolina State
South Carolina	7	31	Oct.		Texas Southern
Texas Southern	14	37			Open
Southern	23	0		21	Southern University
Bishop	16	21		28	Bishop College
Mississippi Valley	10	12	Nov.	4	at Miss. Valley State
Prairie View	31	12			at Prairie View A&M
Jackson Sate	16	23			Jackson State Univ.

November 18th

TEXAS SOUTHERN at Houston, Texas

7:30 p.m.

TIGER FACTS

Location: Houston, Texas Enrollment: Nickname: Tigers Colors: Maroon and Gray Stadium: Dome Conference: SWAC Athletic Director: Roderick Paige SID: Billy Morris 527-7270 Head Coach: Wendell Moseley Assistant Coach:

SERIES HISTORY (16-16)

1946, PV, 7-0	1954, PV, 13-12	1962, TSU, 23-14	1970, TSU, 17-7
1947, TSU, 12-6	1955, TSU, 27-18	1963, PV, 44-0	1971, TSU, 16-6
1948, PV, 21-0	1956, PV, 27-6	1964, PV, 16-13	1972, TSU, 13-0
1949, PV, 13-0	1957, PV, 7-6	1965, PV, 16-0	1973, TSU, 41-14
1950, PV, 32-6	1958, PV, 26-19	1966, PV,31-18	1974, TSU, 41-14
1951, PV, 33-13	1959, PV, 34-15	1967, TSU, 13-3	1975, TSU, 18-14
1952, TSU, 13-12	1960, PV, 35-28	1968, TSU, 22-14	1976, PV, 22-15
1953, PV, 33-8	1961, TSU, 29-14	1969, TSU, 10-0	1977, TSU, 29-28

-41-

EASON-BY-SEASON LEADERS PASSING

YEAR	PLAYER YARDS
1977	Richard Warefield
1976	Sam Maxie
1975	. Sam Maxie
1974	Curtis Ceasor
1973	Lonnie Parker
1972	. Hardy Malvo
1971	. Hardy Malvo
	Luther Hudson 768
1968	Robert Hamilton 229
1967	Robert Hamilton
1966	. Leon Carr
1965	. Billy Hal
	Jimmy Kearney

YEAR	PLAYER											1	ARDS
1963	Jimmy Kearney .												1,105
1962	Jimmy Kearney								,				501
	Jimmy Kearney												
1960	Joel Smith												564
1959	David Webster		,										892
1958	David Webster										į		740
1957	David Webster				Į.								512
1956.	James Ricketts	2		÷									710
1955	Leon Brooks												043
1954	Charles Brackins					,							1,403
1953	Charles Brackins												1,101
1952.	Charles Brackins												670
1950	Joe Henry						÷	ļ					468

SEASON-BY-SEASON LEADERS TOTAL OFFENSE

YEAR	PLAYER	RUSH	PASS	TOTAL
1977	Richard Warefield	105		
1976	Samuel Maxie		498	797
1975	David Bohannon			
1974	. Curtis Ceasor	61		
1973	Steve Francis	184		
1972	. Hardy Malvo	51		
1971	. Hardy Malvo	39		
1970	. Luther Hudson	147	605	
1969	. Luther Hudson	50		
1968	Robert Hamilton	26		
1967	Robert Hamilton	10	503	513
1966	. Leon Carr	121		472
1965	. Billy Hall		467	
1964				
1963	Jimmy Kearney			
	. Jimmy Kearney			722
1961	. Jimmy Kearney	0	475	475
	. Carl Jackson			410
1959				
1958				
1957	David Webster	65		577
1956	James Ricketts	10		710
1955	. Leon Brooks			418
1954				
1953	Charles Brackens		1 001	1.346
1952	Charles Brackens		540	
1951				600
1950	Joe Henry		469	580
			400	

-42-

— TEAM RECORDS —

MOST CARRIES Game: 73 (vs. Bishop), 1951 Season: 645 (1964)

MOST YARDS RUSHING Game: 548 (vs Bishop), 1951 Season: 3,240 (1954)

MOST PASSES ATTEMPTED Game: 33 (vs. Maryland State), 1969 Season: 212 (1954)

MOST PASSES COMPLETED Game: 28 (1952) Season: 129 (1952)

MOST YARDS Game: 654 (vs Bishop), 1951 Season: 3,701 (1951)

MOST PLAYS

Game: 89 (1951) Season: 604 (1954)

MOST POINTS

Game: 72 (vs. Bishop), 1951 Season: 364 (1963)

MOST TOUCHDOWNS

Game: 10 (1951) Season: 40 (1954) TOUCHDOWNS RUSHING Game: 6 (1952) Season: 28 (1958)

MOST TOUCHDOWN PASSES Game: 7 (1951) Season: 20 (1954)

MOST INTERCEPTIONS Game: 6 (1964) Season: 16 (1960)

MOST POINTS BY OPPONENT Game: 67 (vs. Jackson), 1974 Season: 393 (1974)

MOST YARDS BY OPPONENT Game: 501 (vs. Grambling), 1970 Season: 3890 (1974)

FEWEST YARDS RUSHING BY OPPONENT Game: 10 (vs Texas College), 1958 Season: 589 (1958)

FEWEST YARDS PASSING BY OPPONENT Game: 25 (vs Texas College) 1958 Season: 1,124 (1958)

24 Games (1962-64)

LONGEST LOSING STREAK 13 Games (1973-74)

PV ALL CONFERENCE PLAYERS Since 1950 FIRST TEAM ONLY

1950: Vance Hurd, Ray Don Dillion

1951: Charles Wright (E), Charles Brackins (QB), Ray Don Dillion (FB)

1952: Charles Wright (E), Charles Brackins (QB), Johnny Price (HB)

1953: Charles Wright (E), Charles Brackins (QB), Elijah Childress (DT)

1954: Charles Brackins (QB), Charles Wright (E), John Payton (HB), Elijah Childress (DT)

1955: Harry Wright (OG), Winfred Cooper (C)

1956: William Stell (HB), Herron Tibbs (E)

1957: Gentris Hornsby (OG), Herron Tibbs (E)

1958: Gentris Hornsby (OG), Calvin Scott (FB) Archie Seals (HB)

1959: Gentris Hornsby (OG), John Farrington (E), Jim Hunt (DT)

1960: Johnny Felder (DT), Tommy Williams (DB), Archie Seals (RB), Carl Jackson (QB)

1961: John Autry (OG), Archie Seals, Charlie Warner, Jessie Felder

1962: Carl Robinson, Charlie Warner, Carl Jackson

1963: Jim Kearney (QB), Otis Taylor (E), George Dearborne (OG), Ezell Seals (FB)

1964: Jim Kearney (QB), Otis Taylor (E), George Dearborne (OG), Ezell Seals (FB)

1965: Eddie Hughes (RB), Alonza Wallace (C), Kenneth Houston (LB), Roy Scott (P)

1966: Ken Houston (LB), Ray Scott (Punter)

1967: Alonzo Wallace (C), Uriel Johnson (RB)

1408

1969: Charles Williams (OE), James Bagby (LB)

1970: Billian Lee (DB)

1971: John Moore (OE)

1972: Talmadge Sharpe (LB)

1973: Leroy Clark (P), James Wolf (DE)

1974: Eddie Riley (P)

1975: David Bohannon (FB)

1976: David Bohannon (FB), Ron Thompson (LB)

1977: James Cowans (DE)

INDIVIDUAL RECORDS

MOST RUSHES ATTEMPTED Game: Ray Don Dillion, 29 (1951) Season: John Payton, 211 (1954) Career: Ray Don Dillion, 421 (1948-51) MOST YARDS RUSHING Game: John Payton, 253 (1954) Archie Seals, 230 (1958) Season: John Payton, 1.546 (1954) Career: John Payton, 2,703 (1951-55) MOST PASSES ATTEMPTED Game: Luther Hudson, 33 (1969) Season: Charlie Brackins, 212 (1952) Career: Charlie Brackins, 601 (1950-54) MOST PASSES COMPLETED Game: Charlie Brackins, 28 (1952) Season: Charlie Brackins, 122 (1952) Career: Charlie Brackins, 307 (1950-54) MOST TOUCHDOWNS RUSHING FROM SCRIMMAGE Game: Ed Price, 4 (1952; John Payton, 4 (1954); Archie Seals, 4 (1958) Season: Archie Seals, 17 (1958 Career: Archie Seals, 37 (1958-62) MOST YARDAGE PASSING Game: Charlie Brackins, 436 (1952) Season: Charlie Brackins, 1503 (1954) Career: Charlie Brackins, 3,644 (1950-54) MOST INTERCEPTIONS Game: Sam Maxie, 5 (1974) Season: Hardy Malvo, 17 (1971) Career: Charlie Brackins, 19 (1950-54) MOST TOTAL OFFENSE Game: Charlie Brackins, 506 (1952) Season: Charlie Brackins, 1906 (1952) Career: Charlie Brackins, 4,021 (1950-54) MOST TOUCHDOWNS PASSES THROWN Game: Charlie Brackins, 5 (1952) Season: Charlie Brackins, 20 (1954) Career: Charlie Brackins, 51 (1950-54) BEST PASSING PERCENTAGE (at least 40 attempts) Game: Charlie Brackins, 100% (1953) Season: Curtis Caesor, 80% (1970) Career: Charlie Brackins, 59% (1950-54) MOST PASSES CAUGHT Game: Otis Taylor, 12 (1963) Season: Charles Wright, 51 (1954) Career: Otis Taylor, 160 (1961-65) MOST YARDAGE PASS RECEIVING

Game: Otis Taylor, 198 (1964) Season: Otis Taylor, 1,015 (1963) Career: Otis Taylor, 2,114 (1961-65) MOST TOUCHDOWN PASSES CAUGHT Game: Charles Wright, 5 (1951) Season: Charles Wright, 15 (1951) Career: Charles Wright, 38 (1950-54) MOST POINTS SCORED Game: Charlie Brackins, 30 (1953) Season: Archie Seals, 94 (1958 Career: Charles Wright, 228 (1950-54) MOST PASSES INTERCEPTED Game: Tommy Williams, 4 (1960) Season: Tommy Williams, 10 (1960) Career: Bivian Lee, 21 (1967-71) MOST YARDS RETURNED INTERCEPTION Game: Bivian Lee, 105 (1969) Season: Tommy Williams, 196 (1960) Career: Tommy Williams, 303 (1957-61) MOST TOUCHDOWNS INTERCEPTIONS Game: Bivian Lee, 1 (1969) Season: Bivian Lee, 1 (1969) Career: Bivian Lee, 1 (1967-71) MOST EXTRA POINTS KICKED Game: Charles Brackins, 12 (1951) Season: Charlie Brackins, 33 (1953) Career: Charlie Brackins, 96 (1950-54) MOST FIELD GOALS KICKED Game: John Harris, 3 (1962); Randy McGraw, 3 (1971); Leroy Clark, 3 (1972) Season: John Harris, 9 (1960) Career: John Harris, 18 (1959-62) MOST YARDS PUNT RETURNS Game: John Oliphant, 230 (1954) Season: Uriel Johnson, 601 (1967) Career: Charlie Warner, 1994 (1958-61) MOST YARDS KICKOFF RETURNS Game: Charlie Warner, 170 (1960) Season: David Shaw, 422 (1974) Career: Archie Seals, 700 (1958-62) MOST TOUCHDOWNS PUNT RETURNS Game: Archie Seals, 2 (1958) Season: Archie Seals, 2 (1958) Career: Archie Seals, 3 (1958-62) MOST TOUCHDOWNS KICKOFF RETURNS Game: Six tied, 1 Season: Archie Seals, 2 (1958) Career: Archie Seals, 2 (1958-62) BEST AVERAGE PUNTING Game: Leroy Clark, 58.6 (1972) Season: Leroy Clark, 46.8 (1972) Career: Leroy Clark, 44.8 (1970-74)

SEASON-BY-SEASON LEADERS PASS RECEIVING

YEAR	PLAYER								C	A	T	CHES
1977	Wayland Gay		 									. 32
1976	Wayland Gay	 	 						 			. 9
1975	Gay, Ernest Burke .	 	 	*	÷		÷					.13
1974	Wayland Gay				÷.,							.26
1973	. John Moore											.17
1972	. Enoch Morgan	 										.18
1971	John Moore	 				• :		į,				. 48
1970	. John Moore	 								ū.		. 32
1969	James Wilson											
1968	. Jim Mitchell	 										.25
1967	. Jim Mitchell	 							ļ,	ì		. 32
1966	. Uriel Johnson	 						ž				.21
1965	. Douglas Broadus											
1964	. Otis Taylor											

YEAR P	LAYER												(1	1	r	HES
19630	tis Taylor								÷.								.45
19620	tis Taylor		ł			 	à						ų,			÷	. 30
19610	tis Taylor		÷	×		 	×		÷	÷							.35
1960C	harlie War	ner				 		÷			k		i,		Ļ		.15
1959Je	ohn Farring	gton	١.			 											. 42
1958Jo	ames Whit	е				 											.25
1957Je	ohn Farring	ton			**	 											. 33
1956 Fr	ank McKe	е				 										*	. 41
1955H	eron Tibbs					 											. 20
1954C	harles Wri	ght									×	×					. 51
19530	len Moore					 		÷							÷	÷.,	. 49
1952C	harles Wri	aht				 			÷	2				÷			. 40
1951C																	

SEASON-BY-SEASON LEADERS RUSHING

YEAR PLAYER	۲	ARDS
1977 Charles Weatherspoo	on	. 518
1976 David Bohannon		
1975 David Bohannon		
1974 David Bohannon		. 522
1973 Tony Harris		.269
1972 Allen Merchant		.178
1971 Jerry Jefferson		.256
1970 Enoch Morgan		.225
1969 Jerry Jefferson		.305
1968 Westley Davidson		. 506
1907 Uriel Johnson		. 480
1966 Leon Carr		.389
1965Richard Seals		.326
1964 Jim Kearney		. 567
1963 Ezell Seals		.742

YEAR	PLAYER	YARDS
	Mack Green	402
	Carl Jackson	
1960	. Charlie Warner	604
1050	Archie Seals	763
1958	Archie Seals	1,285
1957	. John Oliphant	743
1956	William Stell	781
1055	William Stell	952
1054	John Payton	1,546
1052	John Payton	1,146
1953	John Payton	566
1952	Johnny Price	1,003
1950	. Ray Don Dillion	1,056

OTHER RECORDS

PANTHER LONGEST RUN FROM SCRIMMAGE

96 (TD) Archie Seals VS Arkansas, 1958 94 (TD) Archie Seals VS Grambling, 1958 91 (TD) John Payton VS Wiley, 1954 87 (TD) Archie Seals VS Florida V&M, 1958 85 (TD) Ray Don Dillion VS Langston, 1950 84 (TD) Johnny Price VS Texas College, 1953 78 (TD) Charlie Warner VS TSU, 1961 76 (TD) John Oliphant VS Bishop, 1954 75 (TD) John Oliphant VS Bishop, 1954 72 Calvin Scott VS TSU, 1958 64 Travis Weatherspoon VS ETSU, 1976

LONGEST KICK-OFF RETURNS

98 (TD) Archie Sals VS Bishop, 1960

- 96 (TD) Archie Seals VS Grambling, 1958
- 93 Charlie Warner VS TSU, 1961
- 88 (TD) Uriel Johnson VS Lane, 1968
- 82 Uriel Johnson VS Grambling, 1967
- 82 (TD) John Oliphant VS Langston, 1954
- 80 Johnny Price VS Arkansas, 1952 81 John Payton VS Jackson St., 1954
- 76 (TD) Ray Don Dillion VS H-Tillotson, 1949
- 73 (TD) Charlie Warner VS Texas College, 1959

LONGEST RUN-PASS PLAYS

90 (TD) David Webster to John Farrington VS TSU, 1958
89 (TD) Charlie Brackins to Charles Wright VS Bishop, 1954
86 (TD) David Webster to John Farrington VS Arkansas, 1958
83 (TD) Jim Kearney to Otis Taylor VS Grambling, 1964
80 (TD) Jim Kearney to Otis Taylor VS Tennessee State, 1963
79 (TD) Jim Kearney to Otis Taylor VS Arkansas, 1964
76 (TD) Charles Brackins to Charles Wright VS Wiley, 1952
73 (TD) Lonnie Parker to John Moore VS Grambling, 1973
72 (TD) David Webster to John Farrington VS TSU, 1967
70 (TD) Robert Hamilton to Uriel Johnson VS TSU, 1967
78 (TD) Travis Weatherspoon from Rich Warefield VS TSU, 1976

LONGEST PUNT RETURN

93 (TD) Archie Seals VS Wiley, 1958
87 Uriel Johnson VS Grambling, 1967
86 Daniel Simmon VS Alcorn, 1972
82 Uriel Johnson VS TSU, 1967
80 John Oliphant VS Bishop, 1954
75 (TD) John Oliphant VS Bishop, 1954
73 (TD) Ray Seals VS Bishop, 1964
69 Uriel Johnson VS Allen, 1968
66 (TD) William Stell VS Langston, 1957
75 (TD) Johnny Price VS Wiley, 1952
74 (TD) Billy Hall VS Wiley, 1966
65 Daniel Simmons VS Alcorn, 1972
62 William Stell VS TSU, 1956
59 Billy Hall VS Arkansas, 1965
57 Calvin Scott VS Southern, 1958

ALL-TIME LEADING PASSERS

Charlie "Choo Choo" Brackins 3,644 (1951-54) Jim Kearnery 3,608 (1961-64) David Webster 2,201 (1956-60) Hardy Malvo 1,753 (1971-72) Luther Hudson 1,748 (1968-71) James Ricketts 1,740 (1954-56) Leon Brooks 1,706 (1954-58) Curtis Ceasor 1,167 (1970-74) Leon Hamilton 1,078 (1965-69) Joe Henry 1,060 (1947-51)

= RECORDS

ALL-TIME TOTAL OFFENSE LEADERS

Jim Kearney 4,021 (1961-64) Charlie Brackins 3,897 (1951-54) David Webster 2,893 (1956-60) Luther Hudson 1,940 (1968-72) Carl Jackson 1,708 (1959-62) Leon Carr 1,541 (1963-67) Joe Henry 1,537 (1947-51) James Ricketts 1,520 (1954-56) Leon Brooks 1,301 (1954-56) Joel Smith 1,081 (1952-61)

ALL-TIME RUSHING LEADERS

John Payton 3,703 (1951-55) Archie Seals 3,697 (1958-62) Roy Don Dillion 3,542 (1947-51) Calvin Scott 2,306 (1955-59) Johnny Price 1,940 (1949-53) William Stell 1,936 (1954-57) Tex Clark 1,688 (1948-52) Ezell Seals 1,686 (1961-65) John Oliphant 1,480 (1953-57) Clem Daniels 1,473 (1955-59)

ALL-TIME PASS RECEIVERS


Otis Taylor 160 (1961-64) Charles Wright 120 (1951-54) Olen Moore 112 (1949-53) John Farrington 103 (1956-60) John Moore 99 (1969-73) Frank McKee 96 (1956-60) James White 93 (1955-59) Heron Tibbs 90 (1952-56) Norris McDaniels 81 (1961-65) Eugene Lewis 79 (1955-59)

LONGEST INTERCEPTION RETURN

105 (TD) Billian Lee VS Bishop, 1969
90 Tommy Williams VS Arkansas, 1960
84 John Oliphant VS Langston, 1956
80 Tommy Williams VS Grambling, 1959
77 Charlie Warner VS Texas College, 1960



A LOOK AT THE PAST





PANTHER ALL-AMERICANS SINCE 1949

Ray Don Dillion, FB, Pittsburgh Courier, (1950, '51) Charles Wright, OE, Pittsburgh Courier, (1952, '53, '54) Charles Brackins, QB, Pittsburgh Courier, (1953, 54) Elijah Childress, DT, Pittsburgh Courier, (1954) John Payton, HB, Pittsburgh Courier, (1954) Herron Tibbs, Pittsburgh Courier, (1955, '56) Gentris Hornsby, Pittsburgh Courier, Atlanta Times, (1957, '58, '59) Rufus Granderson, DT, Pittsburgh Courier, (1958, '59) Calvin Scott, FB, Pittsburgh Courier, (1959) John Farrington, OE, Pittsburgh Courier, Atlanta Times. (1959) David Webster, QB, Atlanta Times, (1959) Charlie Malone, C, Pittsburgh Courier, (1960) Archie Seals, HB, Pittsburgh Courier, (1961) Carl Robinson, OT, Pittsburgh Courier, AP, UPI, Sporting Otis Taylor, OE, Pittsburgh Courier, AP, UPI, Sporting News, NAIA, Look, (1963, '64) Seith Cartwirght, DT, Pittsburgh Courier, (1964)

Jim Kearney, QB, Pittsburgh Courier, NAIA, (1963, '64)

George Dearborne, OG, Pittsburgh Courier, (1964) Kenneth Houston, LB. Pittsburgh Courier, (1967) Ezell Seals, FB, Pittsburgh Courier, (1964) Alonza Wallace, C. Pittsburgh Courier, (1967) Clarence Williams, OT, Pittsburgh Courier, (1968) Finnis Taylor, DB, NEA, (1968) Charles Williams, OE, Pittsburgh Courier, (1969) Bivian Lee, DB, Pittsburgh Courier, NAIA, AP, UPI, Sporting News, (1969, '70) Talmadae Sharpe, Ebony, (1972) John Moore, OE, Pittsburgh Courier, (1971) Ellis Caple, OT, Pittsburgh Courier, (1973) David Bohannon, FB. Pittsburgh Courier, (1975) Greg Austin, OG, AP, (1975) Ron Thompson, LB, Sporting News, (1975, '76) HM Richard Bennett, DE, Sporting News, (1975, '76) HM James Cowans, DE, HM AP, Sporting News, NAIA (1977) Terry Knighton, OT, NAIA (1977)

U.P.I. ALL-TEXAS TEAM SINCE 1971

Lester Morgan, DB, (1971) Dewey Rogers, DE, (1971)

Ernest Jones, (1972) Jessie Wolf, (1972)

NAIA All District

First Team Only

Ron Thompson, LB — (1975-76) Greg Austin, OG — (1975-76) Rich Bennett, DE, (1975-76)

FORMER PANTHERS IN PROFESSIONAL FOOTBALL

James Mithcell, Falcons, (1969) Sam Adams, Patriots, (1969) Clarence Williams, Packers, (1969)

Ken Houston, Redskins, (1967) C. L. Whittington, Oilers, (1973) David Shaw, Canada, (1974) Fred Anderson, Steelers, (1977)

PANTHER ALL-STARS

All-American Game, Atlanta, Georgia, 1969, James Mitchell, Flanker College All-Star Game, Chicago, Illinois, 1970, Charles Williams, Split End North-South Game, Miami, Florida, 1971, Bivian Lee, DB East-West Game, 1976, David Bohannon, FB Black College All-Star Game, 1976, Ron Thompson, LB Black College All-Star Game, 1976, Haven Young, DB Black College All-Star Game, 1976, Greg Austin, OG Black College All-Star Game, 1976, David Bohannon, FB

THE PANTHERS NATIONAL CHAMPIONSHIP RECORD

DV

1953

DV

PV

Fort Hood 6	í
Bishop College19	1
Wiley College 0	i
Arkansas 6	
Texas College 6	ŝ
Langston College 0	
Florida A&M	
Texas Southern 8	
Won 12 Tied 0 Lost 0	
	Fort Hood 66 Bishop College 19 Jackson College 00 Wiley College 00 Morris Brown 15 Arkansas 66 Texas College 66 Grambling 00 Langston College 00 Southern U 00 Florida A&M 27 Texas Southern 8 Won 12 Tied 0 Lost 0

1954

26	Fort Hood
53	Bishop College 0
26	Jackson College 6
19	Wiley College 6
26	Arkansas State 0
19	Texas College 6
26	Grambling
19	Langston College14
20	Southern U
13	Texas Southern12
7	Florida A&M19
	Won 10 Tied 0 Lost 1

Tied with: Tennessee State; Southern University and Florida A&M for the National Championship.

DV

1958

1.4		
53	Fort Hood 0	1
14	Jackson College14	
26	Texas Southern	
44	Grambling 6	
37	Arkansas State	1
43	Texas College 0	ľ
39	Mississippi Voc	í
13	Wiley College 0	i
20	Southern U14	
28	Florida A&M 8	
34	Langston U 8	
	Won 10 Tied 1 Lost 0	

1963

22	Lackland AFB14	
28	Jackson College12	
44	Texas Southern 6	
27	Wiley College10	
28	Grambling 7	
36	Arkansas State	
53	Bishop College14	
44	Alcorn College20	
35	Southern U 0	
00	Won 9 Tied 0 Lost 0	

N.A.I.A. NATIONAL PLAY OFF

Prairie View 20 — Kearney State College 7 Prairie View 27 — St. John College 33

1964

		FV	
27	Lackland AFB	39 \	Wiley College 13
00	Jackson College 13	31 A	Arkansas State 13
And Des	Giamping 14	28 E	Bishop College 14
10	Texas Southern	44 A	Alcorn College 0
		60 5	Southern U

Won 9 Tied 0 Lost 0

PRAIRIE VIEW ALL-TIME FOOTBALL COACHES

COACH	YEARS	COACH	YEARS
W. P. Terreill C. H. Waller Elmer Carter H. B. Hucles Aaron Day Harry Long Arthur Willis James Law Sam Taylor W. J. Nicks Leroy Walker	1904-1912 1912-1916 1916-1918 1919-1926 1918-1919 1926-1927 1927-1928 1928-1930 1930-1942 1945-1946 1942-1945 -	Fred T. Long Jimmy Stevens W. J. Nicks Hoover Wright Alexander Durley Jim Hillyer T. D. Danzy Hoover Wright	1946-1947 1947-1952 1952-1965 1966-1968 1969-1971 1972-1973 1973-1974 1974 —

-49-

ATHLETIC REMINISCENCES

You don't talk football about the Panthers without eventually getting around to the names of S. Ewell, Dillion, Thompson, Pollard, Martin and Green, or earlier still, little Minor (HB), Allen and Woods (E's) and Barnes (T), in the early 20's when the school colors were yellow and gold ... or "Snug" Pollard (QB), Capt. Pierson (HB), Bradley (FB), J. "Hog" Davis (G), A. Davis (E), "Ted" Hunter (T), Sells (T), Barrens (E), All-American "Bull" Bates (G), O'Neil, "Country" Burton (HB), Ewell (G), "Jap" Turner (HB), Saunders (QB), Frands (T), All-American "Burr" Marks (FB), "Slone" Mason (C), and Thompson (HB), to the middle 20's... Late 20's and early 30's include M. Saunders, S. Mason, L. Givens, Gentry Powell, the immortal ABNER DAVIS, All-American S. Millard, and "Bull" Nellum.

The middle and late 30's list of treats would include "Hap" Porter, M. Haws, "Blue" Stanley, All-American "Tig" Flowers, "Bill" Pollard, E. Harvey, W. Lee's (Winner and Wister), Connon Brown, "Hogman" Lewis, All-American "Hippo" Hopkins, I. T. Nelson, All-American ends Slider and Marks and O'Neal Baldwin, and Arthur Lilly.

The 40's include All-American A. Young, "Gyp" Gypson, J. Burton, I. Heard, and Don "Tank" Dillion, and M. Richardson, H. Haywood, J. Bradely, Rhodes Garrett, W. Downey, S. Haynes, E. Deo... the Beasley brothers, M. Jackson, and M. Bell.


The early 50's included such stalwart performers as All-American Johnny and Ed Price and Tex. Clark... There was also the stick quarterbacking of Joe Henry, Jr.,... the legendary three time All-American quarterback Charlie "Choo Choo" Brackins, who led the Panthers to two National and four SWAC titles ... Brackins is called by football experts "the greatest college quarterback to ever play the game ... There was also three-time All-American end Charles Wright ...

The mid and late 50's included John Payton, one of college's all-time greatest halfbacks... All-American end Heron Tibbs and All-SWAC Center Winfred "Bo" Cooper ... All-SWAC ends James White and Eugene Lewis and All-SWAC quarterback Leon Brooks... All-SWAC backs William Stell and All-American fullback Calvin Scott and All-SWAC fullback Clem Daniels...

The late 50's and early 60's brought All-American end John "Bo" Farrington, three-time All-American guard Gentis Hornsby... All-American halfback Archie Seals.. All-SWAC quarterback David Webster... Super fullback Freddie James... John Oliphant... All-American Jim Hunt at tackle along with Frank "Big Rock" McKee at end and All-American tackle Rufus "Big Meat" Granderson... All-SWAC defensive back Tommy Williams and Clifton Gilliard...

The early and mid 60's included All-SWAC quarterback Carl Jackson, a super ballhandler, All-American fullback Ezell Seals, All-American end Otis Taylor, a real Classy receiver ... All-American Seth Cartwright, George Dearborne and end Norris McDaniels ...

The late 60's included All-American Center Alonzo Wallace, Euriel "Sloppy Joe" Johnson, Leon Carr, Jim Mitchell ... Clarence Williams... Sam Adams and Levon Spencer.



46TH ANNUAL PV STATE FAIR CLASSIC SINCE 1928

Prairie View Won 27, Lost 14, Tied 3

WILEY

1928, Wiley, 19-15 1929, Tied, 0-0 1930, Wiley, 17-13 1931, PV, 20-0 1932, Wiley, 13-0 1933, Wiley, 6-0 1934, PV, 13-0 1935, Tied, 0-0 1936, Wiley, 7-0 1937, PV, 13-0 1938, Tied, 6-6 1939, Wiley, 13-6 1940, PV, 18-0 1941, PV, 32-7 1942, PV, 6-0 1943, PV, 6-0

1944, Wiley, 28-0 1945, Wiley, 35-7 1946, Wiley, 19-0 1947, PV, 12-6 1948, PV, 19-0 1949, PV, 27-7 1950, PV, 34-0 1951, PV, 52-0 1952, PV, 32-0 1953, PV, 19-0 1954, PV, 19-0 1955, PV. 34-7 1956, Wiley, 27-0 1957, Tennessee St., 32-7 1958, PV, 26-19

1959, PV, 34-15 1960, PV, 36-15 1961, PV, 26-17 1962, PV 1963, PV, 27-10 1964, PV, 39-13 1965, PV, 16-7 1966, PV, 31-0 1967, PV, 31-0 1967, PV, 31-7 1969, Bishop, 36-21 1970, PV, 29-26 1971, Tennessee St., 42-20 1973, PV, 25-3 1974, Grambling, 61-0

Games with Wiley discontinued after 1966

(Note: No games were played in the State Fair Classic in '68 and '72.)

RECORDS WITH TRADITIONAL OPPONENTS

TEXAS SOUTHERN

1946, PV, 7-0	1954, PV, 13-12	1962, TSU, 23-14	1970, TSU, 17-7
1947, TSU, 12-6	1955, TSU, 27-18	1963, PV, 44-0	1971, TSU, 16-6
1948, PV, 21-0	1956, PV, 27-6	1964, PV, 16-13	1972, TSU, 16-6
1949, PV, 13-0	1957, PV, 7-6	1965, TSU, 16-0	1973, TSU, 41-14
1950, PV, 32-6	1958, PV, 26-19	1966, PV. 31-18	1974, TSU, 41-14
1951, PV, 33-13	1959, PV. 34-15	1967, TSU, 13-3	1975, TSU, 18-14
1952, TSU, 13-12	1960, PV, 35-28	1968, TSU, 22-14	1976, PV, 22-15
1953, PV, 33-8	1961, TSU, 29-14	1969, TSU, 10-0	
	Won 16 - Lost 15 - Ti	od 0	

Games Played 31 — Won 16 — Lost 15 — Tied 0

SOUTHERN

1930, PV, 13-0	1944, PV, 6-0	1955. PV, 21-19	1966, SU, 35-0
1933, PV, 14-0	1945, SU, 46-6	1956, PV, 24-6	1967. PV. 20-3
1934, SU, 7-0	1946, SU, 35-0	1957, SU. 18-13	1968, SU. 26-0
1935, Tied, 6-6	1947, SU, 44-12	1958, PV, 14-10	1969, SU, 13-6
1936, PV, 13-0	1948, SU, 19-0	1959, SU, 20-7	1970, Tied, 13-13
1937, PV, 13-7	1949, SU, 39-0	1960, PV, 23-15	1971. PV. 21-3
1938, SU, 20-12	1950, SU, 3-0	1961, SU, 24-7	1972, SU. 20-7 1973, SU. 9-0
1939, PV, 13-0	1951, Tied, 0-0	1962, PV, 34-14	1973, SU, 34-7
1940, SU, 7-2	1952, PV, 31-6	1963. PV. 36-0	1975, SU, 26-0
1941, PV, 19-7	1953, PV, 20-0	1964. PV. 36-16	1976, SU, 7-6
1942, PV, 24-0	1954, PV, 20-13	1965, SU. 28-13	1970, 30, 70

Games Played 44 - Won 20 - Lost 21 - Tied 3

ALCORN

1929, PV, 6-0 1930, PV, 24-6 1931, PV, 39-0 1932, PV, 23-0 1961, PV, 37-7	1962, PV, 59-7 1963, PV, 44-20 1964, PV, 44-0 1965, PV, 17-14 1966, Alcorn, 19-10	1967. Alcorn, 46-21 1968. Alcorn, 17-3 1969. Alcorn, 29-14 1970. Alcorn, 27-3 1971. Alcorn, 33-13	1972, Alcorn, 13-0 1973, Alcorn, 44-0 1974, Alcorn, 48-0 1975, Alcorn, 15-0 1976, PV, 14-6

Games Played 18 - Won 9 - Lost 9 - Tied 0

PANTHER RECORDS WITH

LANGSTON

	LAN	GSTON	
1925, Langston, 19-0	1933, PV, 20-7	1940, Langston, 7-0	1955, Tied, 19-19
1926, Langston, 21-0	1934, Langston, 7-0	1941, Tied, 0-0	1956, PV, 12-0
1927. Langston, 13-6	1935, Tied, 0-0	1941. PV, 20-19	1957, PV, 19-0
1928, Tied, 19-19	1936, Langston, 3-0	1942, PV, 13-12	1958, PV, 34-8
1930, Langston, 6-0	1937, PV, 14-9	1943, PV, 38-12	1000,1 1,010
1931, PV, 6-0	1938, Tied, 0-0	1944, Langston, 14-6	
1932, Langston, 13-0	1939, Tied, 7-7	1954, PV, 19-14	
	/on 10 - Lost 9 - Tied (
		ISHOP	
1923, Bishop, 22-0	1933, PV, 25-0	1953, PV, 40-19	1968, Bishop, 13-0
1924, Bishop, 6-0	1934, Tied, 0-0	1954, PV, 53-0	1969, Bishop, 36-21
1925, Bishop, 13-3	1935, Bishop, 19-0	1955, PV, 60-0	1969, PV, 20-2
1926, PV, 27-0	1937, PV, 14-0	1961, PV, 20-2	1970, PV, 29-26
1927, PV, 20-7	1938, PV, 31-19	1962, PV, 23-0	1972, PV, 14-10
1928, Bishop, 26-6	1940, PV, 12-7	1963, PV, 53-14	1973, PV, 25-3
1929, Bishop, 14-6	1941, PV, 18-7	1964, PV, 28-14	1974, Bishop, 21-14
1930, PV, 20-0	1950, PV, 6-0	1965, PV, 19-0	1974, Bishop, 21-14 1975, PV, 14-13
1931, PV, 26-0	1951, PV, 72-0		
		1966, PV, 16-10	1976, PV, 22-14
1932, PV, 23-0 Games Played 40 — Won :	1952, PV, 58-0 29 - Lost 10 - Tied 1	1967, PV, 31-7	1977, PV, 39-7
941, Kentucky St., 19-13	KENTU	CKY STATE	Kentucky St., 19-13
Games Played 2 - Won 0	- Lost 2 - Tied 0	.,42,	Kentucky 51., 19-15
	ALAR	AMA STATE	
1010 011 7 1			
1940, PV, 7-6			
1940, PV, 7-6 Games Played 1 — Won 1	Most 0 — Tied 0		
	Most 0 — Tied 0	USKEGEE	Turbury 7.4
Games Played 1 — Won 1 1934, Tuskegee, 15-6	Nost 0 — Tied 0 Ti	USKEGEE	Tuskegee, 7-6
Games Played 1 — Won 1	NLost 0 — Tied 0 Ti — Lost 2 — Tied 0	USKEGEE 1935,	Tuskegee, 7-6
Games Played 1 — Won 1 1934, Tuskegee, 15-6 Games Played 2 — Won 0	NLost 0 — Tied 0 Ti — Lost 2 — Tied 0	USKEGEE 1935, RIDA A&M	
Games Played 1 — Won 1 1934, Tuskegee, 15-6 Games Played 2 — Won 0 1936, PV, 6-0	NLost 0 — Tied 0 Ti — Lost 2 — Tied 0	USKEGEE 1935, NRIDA A&M 1953	, PV, 33-27
Games Played 1 — Won 1 1934, Tuskegee, 15-6 Games Played 2 — Won 0	NLost 0 — Tied 0 Ti — Lost 2 — Tied 0 FLC	USKEGEE 1935, NRIDA A&M 1953	
Games Played 1 — Won 1 1934, Tuskegee, 15-6 Games Played 2 — Won 0 1936, PV, 6-0 1937, PV, 27-13	Nost 0 — Tied 0 Ti — Lost 2 — Tied 0 FLO — Lost 1 — Tied 0	USKEGEE 1935, PRIDA A&M 1953 1954	, PV, 33-27
Games Played 1 — Won 1 1934, Tuskegee, 15-6 Games Played 2 — Won 0 1936, PV, 6-0 1937, PV, 27-13 Games Played 4 — Won 3	Nost 0 — Tied 0 Ti — Lost 2 — Tied 0 FLO — Lost 1 — Tied 0 SAMUEL HL	USKEGEE 1935, VRIDA A&M 1953 1954 ISTON (Tillotson)	, PV, 33-27
Games Played 1 — Won 1 1934, Tuskegee, 15-6 Games Played 2 — Won 0 1936, PV, 6-0 1937, PV, 27-13 Games Played 4 — Won 3 1923, PV, 6-0	Nost 0 — Tied 0 - Lost 2 — Tied 0 FLO - Lost 1 — Tied 0 SAMUEL HU 1930, PV, 18-7	USKEGEE 1935, PRIDA A&M 1953 1954	, PV, 33-27 , Fla., 19-7
Games Played 1 — Won 1 1934, Tuskegee, 15-6 Games Played 2 — Won 0 1936, PV, 6-0 1937, PV, 27-13 Games Played 4 — Won 3 1923, PV, 6-0 1924, PV, 23-0	Nost 0 — Tied 0 - Lost 2 — Tied 0 FLO - Lost 1 — Tied 0 SAMUEL HU 1930, PV, 18-7 1931, PV, 25-0	USKEGEE 1935, VRIDA A&M 1953 1954 ISTON (Tillotson)	, PV, 33-27 , Fla., 19-7 1948, PV, 12-0
Games Played 1 — Won 1 1934, Tuskegee, 15-6 Games Played 2 — Won 0 1936, PV, 6-0 1937, PV, 27-13 Games Played 4 — Won 3 1923, PV, 6-0	Nost 0 — Tied 0 - Lost 2 — Tied 0 FLO - Lost 1 — Tied 0 SAMUEL HU 1930, PV, 18-7	USKEGEE 1935, RIDA A&M 1953 1954 USTON (Tillotson) 1938, PV, 40-0	, PV, 33-27 , Fla., 19-7 1948, PV, 12-0 1949, PV, 26-6
Games Played 1 — Won 1 1934, Tuskegee, 15-6 Games Played 2 — Won 0 1936, PV, 6-0 1937, PV, 27-13 Games Played 4 — Won 3 1923, PV, 6-0 1924, PV, 23-0	Nost 0 — Tied 0 - Lost 2 — Tied 0 FLO - Lost 1 — Tied 0 SAMUEL HU 1930, PV, 18-7 1931, PV, 25-0	USKEGEE 1935, WRIDA A&M 1953 1954 USTON (Tillotson) 1938, PV, 40-0 1939, PV, 32-0 1940, PV, 56-0	, PV, 33-27 , Fla., 19-7 1948, PV, 12-0 1949, PV, 26-6 1950, PV, 38-13
Games Played 1 — Won 1 1934, Tuskegee, 15-6 Games Played 2 — Won 0 1936, PV, 6-0 1937, PV, 27-13 Games Played 4 — Won 3 1923, PV, 6-0 1924, PV, 23-0 1925, PV, 19-7	Nost 0 — Tied 0 Ti — Lost 2 — Tied 0 FLO — Lost 1 — Tied 0 SAMUEL HU 1930, PV, 18-7 1931, PV, 25-0 1932, PV, 19-0	USKEGEE 1935, WRIDA A&M 1953 1954 USTON (Tillotson) 1938, PV, 40-0 1939, PV, 32-0 1940, PV, 56-0 1944, SH, 6-0	, PV, 33-27 , Fla., 19-7 1948, PV, 12-0 1949, PV, 26-6
Games Played 1 — Won 1 1934, Tuskegee, 15-6 Games Played 2 — Won 0 1936, PV, 6-0 1937, PV, 27-13 Games Played 4 — Won 3 1923, PV, 6-0 1924, PV, 23-0 1925, PV, 19-7 1926, SH, 31-0	Nost 0 — Tied 0 Ti — Lost 2 — Tied 0 FLO — Lost 1 — Tied 0 SAMUEL HU 1930, PV, 18-7 1931, PV, 25-0 1932, PV, 19-0 1933, PV, 13-0	USKEGEE 1935, WRIDA A&M 1953 1954 USTON (Tillotson) 1938, PV, 40-0 1939, PV, 32-0 1940, PV, 56-0 1944, SH, 6-0 1945, Tied, 0-0	, PV, 33-27 , Fla., 19-7 1948, PV, 12-0 1949, PV, 26-6 1950, PV, 38-13
Games Played 1 — Won 1 1934, Tuskegee, 15-6 Games Played 2 — Won 0 1936, PV, 6-0 1937, PV, 27-13 Games Played 4 — Won 3 1923, PV, 6-0 1924, PV, 23-0 1925, PV, 19-7 1926, SH, 31-0 1927, PV, 9-0	Nost 0 — Tied 0 Ti — Lost 2 — Tied 0 FLO — Lost 1 — Tied 0 SAMUEL HU 1930, PV, 18-7 1931, PV, 25-0 1932, PV, 19-0 1933, PV, 13-0 1934, PV, 27-0	USKEGEE 1935, WRIDA A&M 1953 1954 USTON (Tillotson) 1938, PV, 40-0 1939, PV, 32-0 1940, PV, 56-0 1944, SH, 6-0 1945, Tied, 0-0 1946, Tied, 0-0	, PV, 33-27 , Fla., 19-7 1948, PV, 12-0 1949, PV, 26-6 1950, PV, 38-13
Games Played 1 — Won 1 1934, Tuskegee, 15-6 Games Played 2 — Won 0 1936, PV, 6-0 1937, PV, 27-13 Games Played 4 — Won 3 1923, PV, 6-0 1924, PV, 23-0 1925, PV, 19-7 1926, SH, 31-0 1927, PV, 9-0 1928, PV, 6-2 1929, PV, 7-0	 Nost 0 — Tied 0 Tied 0 Lost 2 — Tied 0 FLO Lost 1 — Tied 0 SAMUEL HU 1930, PV, 18-7 1931, PV, 25-0 1932, PV, 19-0 1933, PV, 13-0 1934, PV, 27-0 1935, PV, 19-0 1935, PV, 19-0 1937, PV, 46-0 	USKEGEE 1935, WRIDA A&M 1953 1954 USTON (Tillotson) 1938, PV, 40-0 1939, PV, 32-0 1940, PV, 56-0 1944, SH, 6-0 1945, Tied, 0-0	, PV, 33-27 , Fla., 19-7 1948, PV, 12-0 1949, PV, 26-6 1950, PV, 38-13
Games Played 1 — Won 1 1934, Tuskegee, 15-6 Games Played 2 — Won 0 1936, PV, 6-0 1937, PV, 27-13 Games Played 4 — Won 3 1923, PV, 6-0 1924, PV, 23-0 1925, PV, 19-7 1926, SH, 31-0 1927, PV, 9-0 1928, PV, 7-0 Games Payed 25 — Won 3	 Nost 0 — Tied 0 Tied 0 Lost 2 — Tied 0 FLO Lost 1 — Tied 0 SAMUEL HU 1930, PV, 18-7 1931, PV, 25-0 1932, PV, 19-0 1933, PV, 13-0 1934, PV, 27-0 1935, PV, 19-0 1937, PV, 46-0 21 — Lost 2 — Tied 2 	USKEGEE 1935, WRIDA A&M 1953 1954 USTON (Tillotson) 1938, PV, 40-0 1939, PV, 32-0 1940, PV, 56-0 1944, SH, 6-0 1945, Tied, 0-0 1946, Tied, 0-0	, PV, 33-27 , Fla., 19-7 1948, PV, 12-0 1949, PV, 26-6 1950, PV, 38-13
Games Played 1 — Won 1 1934, Tuskegee, 15-6 Games Played 2 — Won 0 1936, PV, 6-0 1937, PV, 27-13 Games Played 4 — Won 3 1923, PV, 6-0 1924, PV, 23-0 1924, PV, 23-0 1925, PV, 19-7 1926, SH, 31-0 1927, PV, 9-0 1928, PV, 6-2 1929, PV, 7-0 Games Payed 25 — Won 2 1946, PV, 16-6	 Lost 0 — Tied 0 Lost 2 — Tied 0 FLO Lost 1 — Tied 0 SAMUEL HU 1930, PV, 18-7 1931, PV, 25-0 1932, PV, 19-0 1933, PV, 13-0 1934, PV, 27-0 1935, PV, 19-0 1935, PV, 19-0 1937, PV, 46-0 Lost 2 — Tied 2 	USKEGEE 1935, WRIDA A&M 1953 1954 ISTON (Tillotson) 1938, PV, 40-0 1939, PV, 32-0 1940, PV, 56-0 1944, SH, 6-0 1945, Tied, 0-0 1946, Tied, 0-0 1947, PV, 12-0 AMBLING	, PV, 33-27 , Fla., 19-7 1948, PV, 12-0 1949, PV, 26-6 1950, PV, 38-13 1951, PV, 64-0
Games Played 1 — Won 1 1934, Tuskegee, 15-6 Games Played 2 — Won 0 1936, PV, 6-0 1937, PV, 27-13 Games Played 4 — Won 3 1923, PV, 6-0 1924, PV, 23-0 1925, PV, 19-7 1926, SH, 31-0 1927, PV, 9-0 1928, PV, 7-0 Games Payed 25 — Won 3	Nost 0 — Tied 0 Ti - Lost 2 — Tied 0 FLO - Lost 1 — Tied 0 SAMUEL HU 1930, PV, 18-7 1931, PV, 25-0 1932, PV, 19-0 1933, PV, 13-0 1934, PV, 27-0 1935, PV, 19-0 1935, PV, 19-0 1937, PV, 46-0 21 — Lost 2 — Tied 2 GR	USKEGEE 1935, WRIDA A&M 1953 1954 USTON (Tillotson) 1938, PV, 40-0 1939, PV, 32-0 1940, PV, 56-0 1944, SH, 6-0 1945, Tied, 0-0 1946, Tied, 0-0 1947, PV, 12-0 AMBLING 1964, PV, 22-14	, PV, 33-27 , Fla., 19-7 1948, PV, 12-0 1949, PV, 26-6 1950, PV, 38-13 1951, PV, 64-0 1972, Gr., 36-0
Games Played 1 — Won 1 1934, Tuskegee, 15-6 Games Played 2 — Won 0 1936, PV, 6-0 1937, PV, 27-13 Games Played 4 — Won 3 1923, PV, 6-0 1924, PV, 23-0 1924, PV, 23-0 1925, PV, 19-7 1926, SH, 31-0 1927, PV, 9-0 1928, PV, 6-2 1929, PV, 7-0 Games Payed 25 — Won 2 1946, PV, 16-6	 Lost 0 — Tied 0 Lost 2 — Tied 0 FLO Lost 1 — Tied 0 SAMUEL HU 1930, PV, 18-7 1931, PV, 25-0 1932, PV, 19-0 1932, PV, 13-0 1934, PV, 27-0 1935, PV, 19-0 1935, PV, 19-0 1937, PV, 46-0 Lost 2 — Tied 2 GR 1956, Gr., 46-0 1957, PV, 25-14 	USKEGEE 1935, PRIDA A&M 1953 1954 USTON (Tillotson) 1938, PV, 40-0 1939, PV, 32-0 1940, PV, 32-0 1940, PV, 32-0 1944, SH, 6-0 1945, Tied, 0-0 1945, Tied, 0-0 1946, Tied, 0-0 1947, PV, 12-0 AMBLING 1964, PV, 22-14 1965, Gr., 44-7	, PV, 33-27 , Fla., 19-7 1948, PV, 12-0 1949, PV, 26-6 1950, PV, 38-13 1951, PV, 64-0 1972, Gr., 36-0 1973, Gr., 37-1
Games Played 1 — Won 1 1934, Tuskegee, 15-6 Games Played 2 — Won 0 1936, PV, 6-0 1937, PV, 27-13 Games Played 4 — Won 3 1923, PV, 6-0 1924, PV, 23-0 1925, PV, 19-7 1926, SH, 31-0 1927, PV, 9-0 1928, PV, 6-2 1929, PV, 7-0 Games Payed 25 — Won 2 1946, PV, 16-6 1948, Gr., 34-12 1949, Gr., 14-13	 Nost 0 — Tied 0 I lost 2 — Tied 0 FLO Lost 2 — Tied 0 FLO Lost 1 — Tied 0 SAMUEL HU 1930, PV, 18-7 1931, PV, 25-0 1932, PV, 19-0 1933, PV, 13-0 1934, PV, 27-0 1935, PV, 19-0 1935, PV, 19-0 1937, PV, 46-0 21 — Lost 2 — Tied 2 GR 1956, Gr., 46-0 1957, PV, 25-14 1958, PV, 44-6 	USKEGEE 1935, WRIDA A&M 1953 1954 USTON (Tillotson) 1938, PV, 40-0 1939, PV, 32-0 1940, PV, 56-0 1944, SH, 6-0 1945, Tied, 0-0 1945, Tied, 0-0 1946, Tied, 0-0 1946, Tied, 0-0 1946, Tied, 0-0 1945, Tied, 10-10	, PV, 33-27 , Fla., 19-7 1948, PV, 12-0 1949, PV, 26-6 1950, PV, 38-13 1951, PV, 64-0 1972, Gr., 36-0 1973, Gr., 37-1 1974, Gr., 61-0
Games Played 1 — Won 1 1934, Tuskegee, 15-6 Games Played 2 — Won 0 1936, PV, 6-0 1937, PV, 27-13 Games Played 4 — Won 3 1923, PV, 6-0 1924, PV, 23-0 1924, PV, 23-0 1925, PV, 19-7 1926, SH, 31-0 1927, PV, 9-0 1928, PV, 6-2 1929, PV, 7-0 Games Payed 25 — Won 2 1946, PV, 16-6 1948, Gr., 34-12	Nost 0 — Tied 0 - Lost 2 — Tied 0 FLO - Lost 1 — Tied 0 SAMUEL HU 1930, PV, 18-7 1931, PV, 25-0 1932, PV, 19-0 1933, PV, 13-0 1934, PV, 27-0 1935, PV, 19-0 1937, PV, 46-0 21 — Lost 2 — Tied 2 R 1956, Gr., 46-0 1957, PV, 25-14 1958, PV, 44-6 1959, PV, 35-6	USKEGEE 1935, WRIDA A&M 1953 1954 ISTON (Tillotson) 1938, PV, 40-0 1939, PV, 32-0 1940, PV, 56-0 1944, SH, 6-0 1945, Tied, 0-0 1945, Tied, 0-0 1946, Tied, 0-0 1947, PV, 12-0 AMBLING 1964, PV, 22-14 1965, Gr., 44-7 1966, Tied, 10-10 1967, Gr., 13-10	, PV, 33-27 , Fla., 19-7 1948, PV, 12-0 1949, PV, 26-6 1950, PV, 38-13 1951, PV, 64-0 1972, Gr., 36-0 1973, Gr., 37-1 1974, Gr., 61-(1975, PV, 2-0
Games Played 1 — Won 1 1934, Tuskegee, 15-6 Games Played 2 — Won 0 1936, PV, 6-0 1937, PV, 27-13 Games Played 4 — Won 3 1923, PV, 6-0 1924, PV, 23-0 1925, PV, 19-7 1926, SH, 31-0 1927, PV, 9-0 1928, PV, 6-2 1929, PV, 7-0 Games Payed 25 — Won 2 1946, PV, 16-6 1948, Gr., 34-12 1949, Gr., 14-13 1950, PV, 40-7 1952, PV, 25-13	Nost 0 — Tied 0 - Lost 2 — Tied 0 FLO - Lost 1 — Tied 0 SAMUEL HU 1930, PV, 18-7 1931, PV, 25-0 1932, PV, 19-0 1933, PV, 13-0 1934, PV, 27-0 1935, PV, 19-0 1935, PV, 19-0 1937, PV, 46-0 21 — Lost 2 — Tied 2 R 1956, Gr., 46-0 1957, PV, 25-14 1958, PV, 43-6 1959, PV, 35-6 1960, Gr., 26-0	USKEGEE 1935, WRIDA A&M 1953 1954 USTON (Tillotson) 1938, PV, 40-0 1939, PV, 32-0 1940, PV, 56-0 1944, SH, 6-0 1945, Tied, 0-0 1945, Tied, 0-0 1947, PV, 12-0 AMBLING 1964, PV, 22-14 1965, Gr., 44-7 1966, Tied, 10-10 1967, Gr., 13-10 1968, Gr., 22-14	, PV, 33-27 , Fla., 19-7 1948, PV, 12-0 1949, PV, 26-6 1950, PV, 38-13 1951, PV, 64-0 1973, Gr., 37-1 1974, Gr., 37-1 1974, Gr., 61-0 1975, PV, 2-0
Games Played 1 — Won 1 1934, Tuskegee, 15-6 Games Played 2 — Won 0 1936, PV, 6-0 1937, PV, 27-13 Games Played 4 — Won 3 1923, PV, 6-0 1924, PV, 23-0 1924, PV, 23-0 1925, PV, 19-7 1926, SH, 31-0 1927, PV, 9-0 1928, PV, 6-2 1929, PV, 7-0 Games Payed 25 — Won 2 1946, PV, 16-6 1948, Gr., 34-12 1949, Gr., 14-13 1950, PV, 40-7 1952, PV, 25-13 1953, PV, 32-0	Most 0 — Tied 0 - Lost 2 — Tied 0 FLO - Lost 1 — Tied 0 SAMUEL HU 1930, PV, 18-7 1931, PV, 25-0 1932, PV, 19-0 1933, PV, 13-0 1934, PV, 27-0 1935, PV, 13-0 1934, PV, 27-0 1935, PV, 19-0 1937, PV, 46-0 21 — Lost 2 — Tied 2 GR 1956, Gr., 46-0 1957, PV, 25-14 1958, PV, 44-6 1959, PV, 35-6 1960, Gr., 26-0 1961, Gr., 26-0 1961, Gr., 34-14	USKEGEE 1935, WRIDA A&M 1953 1954 USTON (Tillotson) 1938, PV, 40-0 1939, PV, 32-0 1940, PV, 32-0 1940, PV, 32-0 1944, SH, 6-0 1945, Tied, 0-0 1945, Tied, 0-0 1947, PV, 12-0 AMBLING 1964, PV, 22-14 1965, Gr., 44-7 1966, Tied, 10-10 1967, Gr., 13-10 1968, Gr., 22-14 1969, Gr., 58-25	, PV, 33-27 , Fla., 19-7 1948, PV, 12-0 1949, PV, 26-6 1950, PV, 38-13 1951, PV, 64-0 1973, Gr., 37-1 1974, Gr., 37-1 1974, Gr., 61-0 1975, PV, 2-0
Games Played 1 — Won 1 1934, Tuskegee, 15-6 Games Played 2 — Won 0 1936, PV, 6-0 1937, PV, 27-13 Games Played 4 — Won 3 1923, PV, 6-0 1924, PV, 23-0 1925, PV, 19-7 1926, SH, 31-0 1927, PV, 9-0 1928, PV, 6-2 1929, PV, 7-0 Games Payed 25 — Won 2 1946, PV, 16-6 1948, Gr., 34-12 1949, Gr., 14-13 1950, PV, 40-7 1952, PV, 25-13	Nost 0 — Tied 0 - Lost 2 — Tied 0 FLO - Lost 1 — Tied 0 SAMUEL HU 1930, PV, 18-7 1931, PV, 25-0 1932, PV, 19-0 1933, PV, 13-0 1934, PV, 27-0 1935, PV, 19-0 1935, PV, 19-0 1937, PV, 46-0 21 — Lost 2 — Tied 2 R 1956, Gr., 46-0 1957, PV, 25-14 1958, PV, 43-6 1959, PV, 35-6 1960, Gr., 26-0	USKEGEE 1935, WRIDA A&M 1953 1954 USTON (Tillotson) 1938, PV, 40-0 1939, PV, 32-0 1940, PV, 56-0 1944, SH, 6-0 1945, Tied, 0-0 1945, Tied, 0-0 1947, PV, 12-0 AMBLING 1964, PV, 22-14 1965, Gr., 44-7 1966, Tied, 10-10 1967, Gr., 13-10 1968, Gr., 22-14	, PV, 33-27 , Fla., 19-7 1948, PV, 12-0 1949, PV, 26-6 1950, PV, 38-13 1951, PV, 64-0 1972, Gr., 36-0 1973, Gr., 37-1 1974, Gr., 61-0 1975, PV, 2-0

	OPPONENTS =		
1953, PV, 61-0	JACKSON ST/ 1960, PV, 24-12	1968, PV, 10-8	1974, JS, 67-7
1954, PV, 26-6	1961, JS, 21-14	1969, PV, 21-13	1975, 49-13
	1963, PV, 28-12	1970, PV, 14-7	1976, 14-3
1955, PV, 31-6	1964, PV, 36-13	1971, PV, 13-12	1977, JS, 27-2
1956, JS, 20-12	1965, Tied, 7-7	1972, JS, 16-3	
1957, PV, 22-7	1966, JS, 14-7	1973, JS, 32-7	
1958, Tied, 14-14 1959, PV, 52-6	1967, JS, 19-6	1770,30,00	
Games Played 23 — Won 1			
ounce they ou so then t	MISSISSIPPI V	ALLEY	
1958, PV, 59-19	1968, PV, 19-7	1972, PV, 9-6	1976, MVSC, 19-1
1959, PV, 36-0	1969, PV, 12-10	1973, MVSC, 13-6	1977, PV, 3-0
1966, PV, 17-8	1970, PV, 38-17	1974, MVSC, 30-7	
1967, PV, 14-13	1971, MVSC, 37-7	197 5 , MVSU, 27-26	
Games Played 14 - Won 9			
Sames Fragen 14 - Hon 7	ARKANSAS	AMEN	
1931, PV, 26-0	1945, PV, 20-0	1956, PV, 36-12	1967, Ark., 65-7
1932, PV, 23-0	1946, Tied, 7-7	1957, PV, 20-13	1968, Ark., 9-7
1933, PV, 13-0	1947, PV, 6-0	1958, PV, 37-13	1969, PV, 22-14
1934, PV, 13-6	1948, PV, 15-6	1959, PV, 29-0	1972, PV, 7-0
1935, PV, 19-0	1949, PV, 55-7	1960, PV, 17-8	1973, Tied, 7-7
1936, Tied, 0-0	1950, PV, 21-7	1961, PV, 25-16	1974, Ark., 13-5
1937, Ark., 7-0	1951, PV, 27-26	1962, PV, 25-0	1975, PV, 19-14
1938, PV, 13-6	1952, PV, 39-13	1963, PV, 36-21	1976, 28-13
1939, PV, 22-6	1953, PV, 34-13	1964, PV, 31-13	1977, UAPB, 33-2
1939, PV, 22-6	1954, PV, 26-0	1965, PV, 24-14	1973
1941, PV, 39-14	1955, PV, 34-13	1966, PV, 28-0	
1944, PV, 40-6			
Games Played 42 — Won 34	I — Lost 5 — Tied 3 Wiley		//K.
1921, Wiley, 7-3	1934, PV, 13-12	1947, PV, 12-6	1958, PV, 13-0
1922, PV, 19-6	1935, Wiley, 7-6	1948, PV, 19-0	1959, PV, 21-1
1923, Wiley, 10-6	1936, Wiley, 7-0	1949, PV, 27-7	1960, PV, 36-1
1924, PV, 3-0	1930, Wiley, 7-0	1950, PV, 34-0	1961, PV, 26-1
1925, PV, 12-6	1938, Tied, 6-6	1951, PV, 38-0	1963, PV, 27-1
1926, PV, 3-0	1938, fied, 0-0 1939, Wiley, 13-6	1951, PV, 52-0	1964, PV, 39-
1927, Wiley, 7-2	1940, PV, 18-0	1952, PV, 32-0	1965, PV, 16-7
1928, Wiley, 19-15	1941, PV, 32-7	1953, PV, 6-0	1966, PV, 21-0
1929, Tied, 0-0	1941, PV, 32-7 1942, PV, 6-0	1953, PV, 19-6	1967, PV, 16-
1930, Wiley, 17-13		1954, PV, 19-0	1968, PV, 22-
1931, PV, 20-0	1943, PV, 7-6	1955, PV, 34-7	
1932, Wiley, 13-0	1944, Wiley, 28-0	1956, Wiley, 27-0	
1933, Wiley, 6-0	1945, Wiley, 35-7	1957, Wiley, 14-6	
Games Played 49 - Won 3	1946, Wiley, 19-0 2 - Lost 15 - Tied 2		
1923, PV, 15-0	TEXAS COL	1942, Texas, 6-0	1954, PV, 19
1924, PV, 16-0	1932, Tied, 6-6	1943 Texas, 13-0	1955, PV, 34
1005 000	1933, PV, 26-6	1945, Texas, 12-0	1956, PV, 36
	1934, Texas, 17-7 1935, Texas, 7-0	1946, PV, 12-0	1957, PV, 20
1925, PV, 34-0	1035 IAXOS /-U	1948, PV, 20-6	1958, PV, 43
1926, PV, 72-12	1705, 10,00, 1 0		
1926, PV, 72-12 1927, Tied, 12-12	1936, Tied, 0-0	1948, PV, 13-6	1959, PV, 23
1926, PV, 72-12 1927, Tied, 12-12 1928, PV, 38-0	1936, Tied, 0-0 1937, Jexas, 6-0	1950, PV, 13-6 1951 PV, 33-6	1960, PV, 37
1926, PV, 72-12 1927, Tied, 12-12 1928, PV, 38-0 1929, Tied. 6-6	1936, Tied, 0-0 1937, ∦exas, 6-0 1938, Texas, 14-7	1950, PV, 13-6 1951 PV, 33-6	1959, PV, 23 1960, PV, 37 1961, PV, 41
1926, PV, 72-12 1927, Tied, 12-12 1928, PV, 38-0	1936, Tied, 0-0 1937, Jexas, 6-0	1950, PV, 13-6	1960, PV, 37

1922, P. Quinn, 13-7 1923, PV, 12-7 1924, Tied, 0-0 Games Played 11 — Wen 7	PAUL QUINN 1925, P. Quinn, 13-6 1926, Tied, 6-6	1928, PV, 20-6 1932, PV, 23-0 1933, PV, 40-0	1934, PV, 3 3-0 1935, PV, 47-0
--	---	--	---

-52-

	1926			1927
PV	Coach J. F. Law	Opp.	PV	Coach J. F. Law Opp.
46	Houston H.S.	0	44	Beaumont H.S 0
0	Samuel Huston	31	0	Langston U
0	Langston	21	2	Wiley College 7
6	Paul Quinn	6	2	Paul Quinn
27	Bishop College	0	20	Bishop College 7
3	Wiley College	0	9	Samuel Huston 0
72	Texas College	12	12	Texas College
154		49	95	
	4-2-1			4-2-1

PV

Coach J. F. Law

PV Sam B. Taylor

32

6

25

27

1928

PV	Coach J. F. Law	Opp.
24	Beaumont	6
32	Houston J.C.	. 6
19	Langston U	.19
6	Bishop College	.26
15	Wiley	.19
38	Texas College	
6	Samuel Huston	. 2
20	Paul Quinn	
0	Atlanta U	
160		
	5-3-1	

	1930	
PV	Arthur J. Willis	Opp.
15	Houston J.C.	0
49	Beaumont "Y"	0
0	Langston U.	
13	Wiley College	17
24	Alcorn A&M	6
69	Texas College	
20	Bishop College	
43	Samuel Huston	0
13	Southern U.	0
7	Tuskegee **	10
271		
	8-3	

**New Year's Day

1932

PV	Sam B. Taylor														1	0	p	p.	P
27	Houston J.C																	0	
7	Alabama A&M																	9	
0	Wiley College																	13	
23	Arkansas AM&N																		
19	Samuel Huston .																		
23	Bishop																	0	
0	Langston U																	13	
6	Texas College	ŝ																6	
23	Paul Quinn																	0	
14	Tuskegee																	0	
140																		41	
			1	6	-3	3-	1												

PV	Sam B. Taylor				Ľ	9	3	3																9	0	p	p.
40	Paul Quinn														į	į										1	0
0	Wiley University														÷	ć											6
13	Arkansas-AM&N						1	1	Ĵ								Ĩ	Ĵ				Î	Î			ĵ	0
13	Samuel Huston .							ĵ,	l	Ĵ				ļ		Ĵ	ľ					ĺ	1			1	0
14	Southern		Ĵ																Ĵ	Î		1					1
25	Bishop	,				Ĩ	1	ĵ	•	Ĩ	ľ		•		î	Č.	ĩ	•	1	•	•	1	•	1	•	2	0
20	Langston U	Ĵ	Î			•	•	Ĩ	ĵ	ì			*	•	*	*	•	*	*	•	8	*	٠	*	•	3	7
151		Î		•	1		*	•	*	*	•	*		•	*	.*	٠	*		•	8	*	*	*	.*	.*	10
								0		•		*				•	•	•	•		•				•	•	14

1929

110 Conroe...... 0 28 Bryan Acad. 0 6 Beaumont "Y" 0 32 Houston J.C. 0 0 Wiley College 0 73 Jarvis College 0 7 Samuel Huston 0 6 Alcorn A&M 0 7-2-1

1931

20 Wiley 0 26 Arkansas AM&N 0 39 Alcorn A&M 0 47 Texas College 0 26 Bishop College 0

Houston J.C. 0 Langston 0

Samuel Huston 0

Alabama State 2 9-1

PANTHER COACHING RECORD

	1934			1935	
V	Sam B. Taylor	Opp.	PV	Sam B. Taylor	Opp
33	Paul Quinn	0	47	Paul Quinn	
59	Mary Allen	0	47	Wiley College	
13	Wiley College	0	19		
		Ő			
	Samuel Huston		0		
	Arkansas AM&N	6	0		
7	Texas College	17	0	Langston	
0	Langston	7	19	Samuel Huston	
	5-4-0			4-3-4	
	1936			1937	
V	Sam B. Taylor	Opp.	PV	Sam B. Taylor	Opp
0	Texas College	0	46	Samuel Huston	
0	Arkansas AM&N	Ő	0	Texas College	
		7	0	Arkansas AM&N	
0	Wiley College		-		
	Lincoln U.	0	13	Wiley College	
	Xavier	0	32	Tillotson	
0	Bishop College	19	0	Xavier	2
	Langston	3	14	Bishop College	
	Southern U.	0	14	Langston	
6		0	13	Southern U.	
0	Tuskegee	6	0	Tuskegee	6
88		35	132	0.1.0	0
	4-4-2			6-4-0	
	1938			1939	
1	Sam B. Taylor	Opp.	PV	Sam B. Taylor	Opp
7	Texas College	14	14	Texas College	1
6		6			13
	Arkensen Anden		6	Wiley College	- (
0	Arkansas AM&N	6	32	Tillotson	(
	Xavier	0	22	Arkansas AM&N	
2	Southern U.	20	13	Bishop College	(
1	Bishop College	19	7	Langston U.	
0	Langston U.	0	13	Southern U.	(
27	Bishop College	7	7	Xavier U.	(
0	Tillotson	0		Advier 0.	44
4			114	5-2-1	
	Tuskegee	0		5-2-1	
0		72			
	5-2-3				
	1940			1941*	000
1	Sam B. Taylor	Opp.	PV	Sam B. Taylor	Opp
6	Tillotson	0	32	Wiley College	
0	Langston	8	7	Texas College	7
2	Southern U.		19	Southern U.	7
	Southern U.	7			(
2	Xavier U.	13	21	Xavier U.	(
8	Wiley College	0	0	Langston	68
6		28	195		00
	2-3			3-2	
	1010			1943	
1	1942 Sam B. Taylor	0	PV	Sam B. Taylor	Opp
0	Toxos Call	Opp.			(
-	Texas College	6	0	Wiley College	(
	Xavier U.	0	6	Wiley College	13
0	Wiley College	0	0	Texas College	12
4	Southern 11	0	38	Langston	(
3	Langston U.		61	Langston	(
3	Camp Mall	12	01	6-2-1	
	Camp Wallace	0		02.	
3	Langston	18			
3	5				
3	5	36			

-54-

-55-

	1944			1945	
PV	L. T. Walker	Opp.	PV	L. T. Walker	Opp.
0	Samuel Huston	6	0	Samuel Huston	0
0	Wiley College	28	7	Wiley College	35
6	Xavier U.	7	16	Tillotson	13
40	Arkansas AM&N	6	0	Texas College	12
6	Texas College	26	8	Samuel Huston	12
2	Samuel Huston	0	13	Langston U.	27
6	Langston U.	14	6	Southern U.	46
6	Southern U.	0	20	Arkansas AM&N	0
0	Wiley College	26	12	Tuskegee	0
66		113	82		145
	3-6-0			3-5-1	

*Forfeited All Conference Games due to ineligible player!

7-3

	1946			1947	
PV	W. J. Nicks	Opp.	PV	Fred Long	Opp.
0	Samuel Huston	0	6	Arkansas AM&N	0
0	Wiley College	19	8	Bishop College	6
7	Arkansas AM&N	7	19	Langston U.	7
6	Houston City	0	12		0
12	Texas College	0	12	Southern U.	44
16	Grambling	6	6	Texas College	
25	Langston U.	12	12	Wiley College	9
0	Southern U.	35	75	whey college	6
14	Lincoln U.	0	15		72
80	(Invite of the second se	79		5-2-0	
	5-2-2				

	1948			1949	
PV	Jimmy Stevens	Opp.	PV	Jimmy Stevens	0
26	Sam Huston	6	27	Sam Huston	Opp.
0	Bishop College	0	13	Bishop College	0
15	Tillotson	0	21	Tillotson	9
19	Wiley College	0	27	Wiley College	20
15	Arkansas AM&N	6	55	Arkansas AM&N	7
21	Texas State	Ő	13	Texas State	7
20	Texas College	6	14		0
12	Grambling	34	13	Texas College Grambling	6
0	Langston	13	6		14
0	Southern U.	19	0	Langston U.	27
128		84	189	Southern U.	39
	Prairie Bowl	04	109		129
0	Wilberforce	6	27	Prairie Bowl	
	6-4-1	0	21	Fisk U.	6
	0+1			8-3-0	
	1950			The second s	
PV	Jimmy Stevens	0	PV	1951	
38	Samuel Huston	Opp.		W. J. Nicks	Opp.
0	Bishop College	13	64	Samuel Huston	0
6	Wilberforce	13	*72	Bishop College	0
47	Wiley College	18	34	Wiley College	0
21	Arkansas AM&N	0	38	Wiley College	0
32	Texas State	7	26	Langston U.	0
13	Texas College	6	33	Texas College	6
40	Grambling	6	20	Arkansas AM&N	6
21		7	0	Southern U.	25
0	Langston U.	10	33	Texas Southern	13
218	Southern Univ.	3	320		44
210		83		Proise M. D.	44

	1952			1953	
PV	W. J. Nicks	Opp.	PV	W. J. Nicks	Opp.
19	Langston U.	14	21	Camp Wood	6
58		0	40	Bishop College	19
	Wiley College	0	61	Jackson State	0
7		13	32	Wiley College	0
39		13	27		15
44	Texas College	12	34	Arkansas AM&N	6
	Grambling	13	27		7
	Langston U.	0	32	5	0
31	Southern U.	6	27		0
275	-	34	20	Southern U.	0
12	Texas Southern 7-2-0	13	321	12-0-0	53
PV	1954			1955	
	W. J. Nicks	Opp.	PV	W. J. Nicks	Opp.
26	Camp Hood	21	26		0
53	eisticp concyc	0	31	Jackson State	6
	Jackson State	6	18	Texas Southern	27
	Wiley College	6	60		0
26	Florida A&M	19	34	-, 5	7
19	Arkansas AM&N	0	26	Arkansas AM&N	0
20	Texas College	6	34		13
241	Southern U.	13	7	Grambling	26 19
241	D	104	19	Southern U.	117
14	Prairie View Bowl Texas Southern	10	278	De Marine Des	
14		12	50	Prairie View Boy	0
	10-1-0		59	Fisk U. 8-2-1	0
	1956			0-2-1	
PV	W. J. Nicks	Opp.		1957	
12	Jackson	20	PV	W. J. Nicks	Opp.
7	Texas Southern	13	22	Jackson State	7
0	Tennessee State	45	7	Texas Southern	6
43	Arkansas AM&N	6	25	Grambling	14
35	Texas College	12	28	Arkansas AM&N	0
0	Grambling	46	20	Texas College	13
12	Langston U.	0	7	Tennessee	32
14	Southern U.	6	19	Langston U.	0
0	Wiley College	27	13	Southern U.	18
124	-3-	175	6	Wiley College	14
	Prairie View Bowl		147	11109 0011090	110
27	Texas Southern	6	147	Prairie View Boy	vl
	5-5-0		6	Texas Southern	6
			0	6-3-1	
	1958			1959	
PV	W. J. Nicks	0.00	PV	W. J. Nicks	Opp.
53	Fort Hood	Opp. 0	52	Jackson State	6
14	Jackson State	14	67	Allen U.	12
26	Texas Southern	19	34	Texas Scuthern	15
44	Grambling		34	Grambling	6
37	Arkansas AM&N	6		Arkansas AM&N	0
43	Texas College	13	29 23	Texas College	11
59	Mississippi Voc.	0		Mississippi Voc.	0
13	Wiley College	19	36	Wiley College	12
20	Southern U.	0	21	Southern U.	20
34	Langston U.*	14	6	Florida AM&N*	28
343		8	7	Wiley College**	10
*Prain	ie View Bowl	93	47	ange Blossom Classic	
	9-0-1		- Ora	airie View Bowl	
	3-0-1		Pra	9-2-0	

PANTHER COACHING RECORD

-56-

27 Arkansas AM&N

Prairie View Bowl

9-1-0

26

-57-

v	1960 W. J. Nicks	Opp.	PV	1961 W. J. Nicks	Opp.
21	Tennessee State	0 0		Tennessee State	21
24	Jackson State	12		Jackson State	20
35		28		Texas Southern	
	Texas Southern				29
36	Wiley College	8		Wiley College	13
0	Grambling	26		Grambling	34
17	Arkansas AM&N	8	25	Arkansas AM&N	16
37	Texas College	6	41	Texas College	C
45	Bishop College	15	20	Bishop College	2
23	Southern U.	15	37	Alcorn A&M	7
9	Allen U.	6	7	Southern U.	14
247		139	241		156
	9-1-0			5-4-1	
				1963	
	1962	6 D.H. (1997	PV	W. J. Nicks	Opp
V	W. J. Nicks	Opp.		Lackland AFB	14
7	Jackson State	41		Jackson State	1:
14	Texas Southern	21	44	Texas Southern	
26	Wiley College	17	27	Wiley College	10
15	Grambling	23	28	Grambling	
25	Arkansas AM&N	0	36	Arkansas AM&N	2
23	Bishop College	0	53	Bishop College	1.
59	Alcorn A&M	7	44	Alcorn A&M	2
34	Southern U.	14	35	Southern U.	2
37		14	20		
-	Central State*			Kearney State*	
40		139	27	St. John's**	3
Pra	irie view Bowl		364		14
	6-3-0			IA Playoff	
			**Ca	mellia Bowl	
				10-1-0	
v	1964	0		1965	
-	W. J. Nicks	Opp.	PV	W. J. Nicks	Opp
27	Lackland AFB	16	7	Jackson State	
36	Jackson State	13	13	Southern U.	2
22	Grambling	14	7	Grambling	4
16	Texas Southern	13	16	Wiley College	
	Wiley College	13	24	Arkansas AM&N	1
39	while College				
				Ed Matoro	
39 31 28	Arkansas AM&N	13	18	Ed Waters	
31 28	Arkansas AM&N Bishop College	13 14	18 19	Bishop College	
31 28 44	Arkansas AM&N Bishop College Alcorn A&M	13 14 0	18 19 17	Bishop College Alcorn A&M	
31 28 44 60	Arkansas AM&N Bishop College	13 14 0 14	18 19 17 0	Bishop College	
31 28 44 60	Arkansas AM&N Bishop College Alcorn A&M	13 14 0	18 19 17	Bishop College Alcorn A&M Texas Southern	
31 28 44	Arkansas AM&N Bishop College Alcorn A&M Southern U. 9-0-0	13 14 0 14	18 19 17 0	Bishop College Alcorn A&M Texas Southern 5-3-1	14
31 28 44 60	Arkansas AM&N Bishop College Alcorn A&M Southern U. 9-0-0 1966	13 14 0 14 110	18 19 17 0 121	Bishop College Alcorn A&M Texas Southern 5-3-1 1967	1,
31 28 44 60 303	Arkansas AM&N Bishop College Alcorn A&M Southern U. 9-0-0 1966 Hoover Wright	13 14 0 14 110 Opp .	18 19 17 0 121 PV	Bishop College Alcorn A&M Texas Southern 5-3-1 1967 Hoover Wright	14 Op
31 28 44 60 303 PV 7	Arkansas AM&N Bishop College Alcorn A&M Southern U. 9-0-0 1966 Hoover Wright Jackson State	13 14 0 14 110 Opp. 14	18 19 17 0 121 PV 6	Bishop College Alcorn A&M Texas Southern 5-3-1 1967 Hoover Wright Jackson State	14 Op
31 28 44 60 303 PV 7 0	Arkansas AM&N Bishop College Alcorn A&M Southern U. 9-0-0 1966 Hoover Wright Jackson State Southern U.	13 14 0 14 110 Opp. 14 35	18 19 17 0 121 PV 6 20	Bishop College Alcorn A&M Texas Southern 5-3-1 1967 Hoover Wright Jackson State Southern U.	14 Op
31 28 44 60 303 PV 7 0 10	Arkansas AM&N Bishop College Alcorn A&M Southern U. 9-0-0 1966 Hoover Wright Jackson State Southern U. Grambling	13 14 0 14 110 Opp. 14 35 10	18 19 17 0 121 PV 6 20 10	Bishop College Alcorn A&M Texas Southern 5-3-1 1967 Hoover Wright Jackson State Southern U. Grambling	14 Op
31 28 44 60 303 PV 7 0 10 21	Arkansas AM&N Bishop College Alcorn A&M Southern U. 9-0-0 1966 Hoover Wright Jackson State Southern U. Grambling Wiley College	13 14 0 14 110 Opp. 14 35 10 0	18 19 17 0 121 PV 6 20	Bishop College Alcorn A&M Texas Southern 5-3-1 1967 Hoover Wright Jackson State Southern U. Grambling	1.
31 28 44 60 303 PV 7 0 10 21 30	Arkansas AM&N Bishop College Alcorn A&M Southern U. 9-0-0 1966 Hoover Wright Jackson State Southern U. Grambling Wiley College Arkansas AM&N	13 14 0 14 110 Opp. 14 35 10	18 19 17 0 121 PV 6 20 10	Bishop College Alcorn A&M Texas Southern 5-3-1 1967 Hoover Wright Jackson State Southern U. Grambling Bishop College	1.
31 28 44 60 303 PV 7 0 10 21 30 17	Arkansas AM&N Bishop College Alcorn A&M Southern U. 9-0-0 1966 Hoover Wright Jackson State Southern U. Grambling Wiley College Arkansas AM&N Mississippi Valley	13 14 0 14 110 Opp. 14 35 10 0	18 19 17 0 121 PV 6 20 10 31	Bishop College Alcorn A&M Texas Southern 5-3-1 1967 Hoover Wright Jackson State Southern U. Grambling Bishop College Arkansas AM&N	1.
31 28 44 60 303 PV 7 0 10 21 30	Arkansas AM&N Bishop College Alcorn A&M Southern U. 9-0-0 1966 Hoover Wright Jackson State Southern U. Grambling Wiley College Arkansas AM&N Mississippi Valley	13 14 0 14 110 Opp. 14 35 10 0 0 8	18 19 17 0 121 PV 6 20 10 31 7 7 14	Bishop College Alcorn A&M Texas Southern 5-3-1 1967 Hoover Wright Jackson State Southern U. Grambling Bishop College Arkansas AM&N Mississippi Valley	1.
31 28 44 60 303 PV 7 0 10 21 30 17	Arkansas AM&N Bishop College Alcorn A&M Southern U. 9-0-0 1966 Hoover Wright Jackson State Southern U. Grambling Wiley College Arkansas AM&N Mississippi Valley Bishop College	13 14 0 14 110 Opp. 14 35 10 0 0 8 16	18 19 17 0 121 PV 6 20 10 31 7 14 46	Bishop College Alcorn A&M Texas Southern 5-3-1 1967 Hoover Wright Jackson State Southern U. Grambling Bishop College Arkansas AM&N Mississippi Valley Alcorn	1.
31 28 44 60 303 PV 7 0 10 21 30 17 30	Arkansas AM&N Bishop College Alcorn A&M Southern U. 9-0-0 1966 Hoover Wright Jackson State Southern U. Grambling Wiley College Arkansas AM&N Mississippi Valley Bishop College Alcorn A&M	13 14 0 14 110 Opp. 14 35 10 0 0 8 8 16 19	18 19 17 0 121 PV 6 20 10 31 7 14 466 3	Bishop College Alcorn A&M Texas Southern 5-3-1 1967 Hoover Wright Jackson State Southern U. Grambling Bishop College Arkansas AM&N Mississipi Valley Alcorn Texas Southern	1.
31 28 44 60 303 PV 7 0 10 21 30 17 30 10	Arkansas AM&N Bishop College Alcorn A&M Southern U. 9-0-0 1966 Hoover Wright Jackson State Southern U. Grambling Wiley College Arkansas AM&N Mississippi Valley Bishop College Alcorn A&M Texas Southern	13 14 0 14 110 Opp. 14 35 10 0 0 8 16	18 19 17 0 121 PV 6 20 10 31 7 14 46	Bishop College Alcorn A&M Texas Southern 5-3-1 1967 Hoover Wright Jackson State Southern U. Grambling Bishop College Arkansas AM&N Mississippi Valley Alcorn Texas Southern Wiley College	

PANTHER COACHING RECORD

	1968			1969	
PV	Hoover Wright	Opp.	PV	Alexander Durley	Opp.
			21	Jackson State	13
0	a and the second s	20	6	Southern	13
			25	Grambling	58
	Bishop	22 13	21	Bishop	36
0	Arkansas AM&N	9	22	Arkansas AM&N	14
10	Arkansas AM&N Mississippi Valley	7	12	Mississippi Valley	10
20	Allen	2	33		0
	Alcorn		14	Alcorn	29
	Texas Southern	22	0	Texas Southern	10
	Wiley College	15	132		183
126	whey conege	135	102	4-5-0	
120	4-6-0	100			
	1970			1971	0.00
PV	Alexander Durley	Opp.	PV	Jim Hillyer	Opp. 21
13	McMurry	30	14		
14	Jackson State	7	14		12
13	Southern U.	13	21		30
	Grambling	57	7		
35	Lane	6	20		42
29	Bishop College	26	17	Marines	
38	Mississippi Valley	17	7		37
3	Texas Lutheran	10	16	Texas Lutheran	7
3	Alcorn	27	13		33
7	Texas Southern	17	6	Texas Southern	16 219
161		210	134		
	4-5-1			3-7-0	
	1972			1973	
PV	T. Danzy	Opp.	PV	Hoover Wright	Opp. 7
16	Cal. St.	0	17	TLC	32
3		16	7	Jackson	9
7	Southern U.	20	0	Southern	37
0	Grambling	36	12	Grambling	37
	Texas Lutheran*	0	25	Bishop	13
	Arkansas AM&N	0	6	MVSC	7
	Bishop	10	7	Arkansas	44
9	M.V.S.C.	6	0	Alcorn	44
0	Alcorn	13	14		
0	Texas Southern	13	88		193
58	Condo Goddhenn	114	00	2-6-0)
	5-5-0	114			
*For	feited				
				1975	
PV	1974		-	Hoover Wright	Opp.
0	Hoover Wright	Opp.	PV		42
7	-10	26		ETS	49
	Jackson	67		Jackson	26
	oodulelli	34	0		0
7		61	2	Grambling	28
7	Grambling		3	Texas Lutheran	13
7 0 28	Univ, Nevada	63			
7 0 28 14	Univ. Nevada Bishop	21	14	Bishop	14
7 0 28 14 7	Univ. Nevada Bishop MVSU	21 30	14 19	UAPB	15
7 0 28 14 7 5	Univ. Nevada Bishop MVSU Ark.	21	14 19	UAPB	15 18
7 0 28 14 7 5 0	Univ. Nevada Bishop MVSU Ark.	21 30	14 19	UAPB	15
7 0 28 14 7 5 0 20	Univ. Nevada Bishop MVSU Ark.	21 30 13	14 19	UAPB Alcorn Texas Southern	15 18
7 0 28 14 7 5 0	Univ. Nevada Bishop MVSU Ark. Alcorn	21 30 13 48	14 19 0 14	UAPB	15 18
7 0 28 14 7 5 0 20	Univ. Nevada Bishop MVSU Ark. Alcorn	21 30 13 48 30	14 19 0 14	UAPB Alcorn Texas Southern	15

	19/0	
PV	Hoover Wright	Opp.
27	ETS	 35
6	Southern	 7
3	Jackson	 14
45	SWTS	 25
14	Texas Lutheran	 48
22	Bishop	 14
12	MVSC	 19
28	UAPB	 13
14	Alcorn	 6
2	Grambling	 0
22	Texas Southern	 15
195		196
	4-5	

1977

V	Hoover Wright Opp
10	East Texas St
2	Jackson State 2
7	Southern
7	Grambling
19	SWTS
14	Texas Lutheran
39	Bishop
3	MVSU
20	UAPB
12	Alcorn
28	TSU

3-8



PV

PRAIRIE VIEW A&M UNIVERSITY MARCHING BAND

"The World's Greatest Impact" — Music. The marching band is an essential part of the instrumental program of most colleges and universities.

Wherever the Prairie View A&M University Marching Band has performed, it has established a superior reputation for its excellence and entertainment. The pre-game, half-time, and post-game performances incorporate a broad spectrum of techniques and concepts. This has been exemplified by the originality in patterns-in-motion, animated formations, step-two precision drills, kaleidoscope formations, exciting entrances, exits colorful pageantry, brilliant fanfares, excellent musical arrangements, and dazzling showmanship and dance choreography without even one whistle.

An outstanding attraction of the Praine View A&M University Marching Band is its majoreties, popularly known as "The Foxes," who, in addition to being excellent marchers, combine beauty and dance choreography into a well coordinated program that highlights the show theme presented by the band at each half-time performance.

Prairie View A&M University Marching Band has received an invitation to participate in the 1976 New Orleans Mardi Gras Parade.

Prairie View A&M University Marching Band has performed for several outstanding occasions — the Governor's inauguration, T.V. appearances, and many others.

The Prairie View A&M University Marching Band will begin this fall under the direction of Victor E. Hebert. Mr. Hebert received his BA degree here at PV in 1964 and the Masters of Music degree at the University of Houston in 1971. There will be a fine staff of very competent personnel to help in the development of the Marching Band. Other staff members include: Dr. Lucius Wyatt, Upper-Brass; Dr. Aaron Horne, Upper-Woodwinds; and Larry Jones, Percussion. Ms. Margaret Sherrod will be the guiding force behind the celebrated "Foxes."

The band will consist of one hundred-thirty exciting, enthusiastic members and expects a great season of performances. This year there is a possibility of financial aid to marching band members who meet certain pre-prescribed qualifications. Details can be furnished by the Director of the Marching Band. The marching band will exemplify the principles of Operation Success and Project Vanguard. A major goal of the University Marching Band is to amplify successful operations and help student members keep the status to which they were born, namely — They were born to Win!!! They were born to Succeed!!!

Operation Success for the University Marching Band is based on the philosophy that the University will organize its human material resources into such systems that will maximize the academic success, personal-social success, cultural success, career awareness and vocational attainment of each student enrolled ... BE WITH US IN 1976!



THE PV MARCHING BAND





PV FOXES

CHEERLEADERS



FORMER PANTHERS IN PROFESSIONAL FOOTBALL



ALLEN ALDRIDGE Saints



HISE AUSTIN Chiefs



SAM ADAMS New England Patriots



OTTO BROWN Florida



KEN HOUSTON Washington Redskins



JIM KEARNEY New Orleans Saints



BIVIAN LEE Los Angeles Rams



JIM MITCHELL Atlanta Falcons



C. L. WHITTINGTON Houston Oilers



LOUIS NEAL Atlanta Falcons



CLARENCE WILLIAMS Green Bay Packers



ALVIN REED Washington Redskins



JAMES WOLF Chiefs

-64-



OTIS TAYLOR Oilers



JESSIE WOLF Canada

WHERE ARE THEY NOW

Hise Austin	1973	Kansas City Chiefs
George Stafford	1948	Dir. of Admissions at Prairie View
Otis Taylor	1965	Flanker — Houston Oilers
McAlvin Collier	1959	Head Football Coach
Joe Washington, Sr.	1950	Head Football Coach — Port Arthur
Heron Tibbs	1957	Engineering Firm — Wash., D.C.
Hensley Sapenter	1960	San Antonio Independent School Dist.
Calvin Scott	1959	Administrator — Dallas Independent School District
Archie Seals Ezell Seals	1961 1964	Assnt. Football Coach — Bellville High Assnt. Football Coach — Sam Houston High, HISD
Joe Henry, Jr.	1950	Counselor — HISD
Seth Cartwright	1965	Dir. of a Poverty Program — New York
George Dearbourne	1965	Head Football Coach — M. C. Williams — HISD
David Webster	1960	Engineering Firm — Detroit, Michigan
Tommy Williams	1961	Insurance Agent — Kansas City, Missouri
Jim Mitchell	1969	Tight End — Atlanta Falcons Football Club
Jim Kearney	1965	Defensive Back — Tampa Bay
Clarence Williams	1969	Defensive End — Green Bay Packers
Donald Grace	1950	Supervisor — Austin
Charles Fisher	1961	Assnt, Principal — Dallas ISD
Arthur Gillum	1960	Assnt, Principal — Dallas ISD
Charles Garcia	1958	Talent Scout - NFL - Seattle Seahawks
John Payton	1955	Assnt, Football Coach - Lamar University
Carl F. Jackson	1962	Assnt. Football Coach - North Texas State University
John Oliphant	1958	Assnt. Football Coach — Worthing — HISD
Richard Seals	1965	Assnt. Football Coach - Houston ISD
Dr. General Hamilton	1928	Dentist — Houston
Leroy Marion	1941	Dean of Men — Prairie View
James King	1962	Assnt. Football Coach - Pinkston ISD
Johnny Younger	1962	Assnt. Football Coach — Fort Worth ISD
Johnny Kinnard	1962	Assnt. Football Coach - Fort Worth ISD
Willie Dearion	1967	Assnt. Football Coach — Dallas ISD
Limuel Cox	1961	Assnt. Football Coach — Houston ISD
Clemon Daniels	1959	Real Estate — Oakland, California
James White	1959	Basketball Coach - Beaumont ISD
Gentris Hornsby	1960	Assnt. Football Coach — Sam Houston — San Antonio ISD
William Stell	1957	Assnt. Football Coach
Luther Gentry Larry Ray	1970	Assnt. Football Coach - Lincoln - Dallas ISD
Charles Walton	1969	Assnt. Football Coach - Pinkston - Dallas ISD
Peyton Womack	1969	Assnt. Football Coach - Pinkston - Dallas ISD
Johnny Price	1950	Football Coach - Houston ISD
Edward Price	1952	Assnt. Football Coach — Dallas ISD
Eugene Lewis	1952	Assnt. Principal — Carter — Dallas ISD
Clifton Gilliard	1958	Assnt, Football Coach — Dallas ISD
Curley President	1960	Assnt. Football Coach — Prairie View
Quincy Foster	1958	Teacher — HISD
Curtis Cobb	1960	Assnt. Football Coach — Houston ISD
Norris McDaniels	1967	Assnt. Football Coach — Dallas ISD Assnt. Football Coach — Sam Houston State
Butch Franklin	1956	Assnt. Football Coach — Sam Houston State Assnt. Football Coach — Navasota ISD
Charles Broussard	1951	Assnt. Football Coach — Navasota 100 Assnt. Football Coach — Cleveland
Johnny Jernigan	1959	Assnt. Football Coach — Victoria
Ray Don Dillion	1969	Counselor — Galveston ISD
Leon Carr	1950	Counselor - Galvesion ISD
Artemus Kennedy	1967	Assnt. Football Coach — LaMarque Retired Liguor Salesman — Houston
Luther Booker	1934	Head Football Coach — Yates — HISD
Sam Adams	1956	Defensive End — New England Patriots
Prentis Williams	1969	Assnt. Football Coach — University of Texas
Cornelius Cooper	1955	Assnt. Football Coach — Prairie View
Uliver Spencor	1969	Doctorate Candidate — University of Minnesota
David Kirk Patrick	1968 1965	Destance Draisio Viow
Charlie Malone	1965	Head Football Coach — Madison High School — DISD
	1960	Head Fullbail Coach - Madidon - 13

HISTORY OF THE SOUTHWESTERN ATHLETIC CONFERENCE

One Sunday morning in September of 1920, representatives from Bishop, Wiley, Samuel Huston, Paul Quinn and Prairie View colleges, known collectvely as the "Big Five," met in Houston at the Old Oriental Hotel on San Felipe street and before the meeting was adjourned, they had founded the Southwestern Athletic Conference.

The purpose of the conference at that time was to coordinate the intercollegiate athletic activity (football and baseball) of the five colleges. In 1922 Texas College joined in the conference and basketball was recognized as an official conference sport.

Later track, tennis and golf were added to the list. Langston, Southern and Arkansas joined the loop in the 1930's.

In the beginning, except for Prairie View, the members of the conference had been church affiliated schools. By the early fifties, the rising expense of college athletic programs plus the cost of staying competitive with state supported institutions caused change in the conference membership pattern.

Bishop, Samuel Huston and Paul Qinn dropped out of the conference to be replaced by TSU in 1956 and Jackson State and Grambling in 1958 and 1959 respectively. Langston ended its affiliation midway in the decade.

Texas College discontinued football following the 1960 campaign and was replaced by Alcorn A&M. By now, Wiley, one of the original charter members, was the only remaining church school and the Wildcats departed in 1967. Mississippi Valley was the replacement.

In 1970, Arkansas joined the Arksansas intercollegiate Conference and the number eight SWAC team has yet to be replaced. SWAC has seven members with Prairie View the only school left of the original group. Southern, gaining admittance in the thirties, is the second oldest member with TSU, Jackson, Grambling, Alcorn and Mississippi Valley following in that order.

The Southwestern Athletic Conference ranks as one of the top collegiate conferences in the nation in its output of outstanding athletics in football, basketball, track and baseball. Its production of pro athletes in football, basketball and baseball is well-known.

SWAC FOOTBALL CHAMPIONS FROM THE BEGINNING TO PRESENT

1921-Wiley College 1922-Paul Quinn 1923-Wiley College 1924-Paul Quinn 1925-Bishop College 1926-Sam Houston 1926-Wiley College 1928-Wiley College 1929-Wiley College 1930-Wiley College 1931-Prairie View 1932-Wiley College 1933-Langston, PV, Wiley 1934—Texas College 1935-Texas College 1936-Langston, Texas College 1937-Texas College 1938-Langston Southern 1939-Langston 1940-Langston, Southern

1941-No Champion (PV declared ineligible) 1942-Texas College 1943-No Champion (War) 1944-Wiley, Langston, **Texas** College 1945-Wiley College 1946-Southern University 1947-Southern University 1948-Southern University 1949-Southern University 1950-Southern University 1951-Prairie View 1952-Proirie View 1953-Prairie View 1954-Prairie View 1955-Southern University 1956-TSU, Wiley 1957-Wiley College 1958-Prairie View

1959-Southern University 1960-PV, Southern, Grambling 1961-Jackson State 1962-Jackson State 1963-Prairie View 1964-Prairie View 1965-Grambling 1966-TSU, Southern Grambling, Arksansas 1967-Grambling 1968-Alcorn, TSU, Grambling 1969-Alcorn 1970-Alcorn 1971—Grambling 1972-Grambling Jackson 1973-Grambling, Jackson 1974—Grambling Alcorn State 1975-Southern, Jackson 1976-Alcorn 1977-Grambling

PANTHER AREA FRIENDS IN THE MEDIA

NAME	OUTLET	ADDRESS	TELEPHONE
Varee Shields	Forward Times	. 441 Almeda-Houston, Tx. 77004	713/526-4727
Bud Johnson	. Tempo	.4403 Providence-Houston, Tx. 77016	.713/227-51.22
George McElroy	Informer	. P. O. Box 3086-Houston, Tx. 77004	713/527-8261
Alexander Durley	Informer	. 3210 Arbor-Houston, Tx. 77004	713/524-9712
Rev. Sam McKibben	Tips-News Illustrated	. P. O. Box 14334-Houston, Tx. 77021	713/734-6550
F. G. Fry	PV City News	Prairie View, Tx. 77445	713/857-3371

DAILIES

Edwin Henry	.Post	. 4747 SW Freeway-Houston, Tx. 77027	713/621-7000
William Stickney	Chroniele	. 801. Texas-Houston, Tx. 77002	713/220-7891
Jack Cato	Houston News Service	. Box 1884-Houston, Tx. 77001	713/223-5880
John Black	Rosenberg Herald	Rosenberg, Tx. 77481	
Mike Lutz	Associated Press	. 801 Travis-Houston, Tx. 77002	713/220-7392
Gary Taylor	United Press Internat.	. 801 Travis-#820-Houston, Tx. 77002	713/227-2171
Jim Blair	. Galveston News	. Box 28-Galveston, Tx. 77550	
Charles Franklin	. News	. 549 Fourth StPort Arthur, Tx. 77642	713/985-5541
Charles Bloom	. Courier	. Box 699-Conroe, Tx. 77301	
Jerry Waggoner	. Eagle	. 124 E. 26th-Bryan, Tx. 77801	713/822-5054

RADIO AND TELEVISION SPORTSCASTERS

Mike Harris	KCOH Radio	
Ralph Cooper		
Anita Martini	KPRC Radio	Box 2222-Houston, Tx. 77036
Robert McEntire	KILT Radio	710/50/ 0//1
Jerry Trupianu	KTRH Radio	
Gene Arnold	KEYH Radio	710/07 00/0
Jack Piper		4701 Caroline-Houston, Tx. 77004
Dan Ammerman	KULF Radio	710/004 7000
Barry Warner	KIKK Radio	712 East Southmore-Houston, Tx. 77002713/473-4433
Phil Morgan	. KODA Radio	
Mrs. D. L. Dittert	KACO Radio	P. O. Box 100-Bellville, Tx. 77418
Bob Allen	KTRK TV	Box 13-Houston, Tx, 77005
Bill Worrell	KPRC TV	Box 2222-Houston, Tx. 77036
Ron Franklin	KHOU TV	Box 11-Houston, Tx, 77019
Sports Desk	KDOG TV	P. O. Box 22810-Houston, Tx, 77027
Sports Desk	KHTV TV	
Mike Fleming	. KBTX TV	713/846-////

OTHER IMPORTANT MEDIA

			01/07/ //00
Sports Editor	Post Tribune		
Tony Davis	Dallas Weekly	2700 Grand-Dallas, Tx, 75215	
Duane Caraway	KKDA Radio	P. O. Box 707-Grand Prairie, Tx, 75051	214/04/-1831
Sports Director	KNOK Padia	3601 Kimbo-Et Worth, Tx, 76111	817/831-1278
Dr. Frank Bannister	National Plack Network		212/541-4895
Sand Sand 15101	NUTIONUL BIUCK NETWORK .	1350 Ave. of America field for	

-67-

SCOREBOARD SINCE 1926

Football

10 Southwestern Athletic Conference Titles: 1931, 33, 1951, 52, 53, 54, 58, 1960, 63, 64

5 National Championships: 1953, 54, 58, 1963, 64

Basketball

- 4 Southwestern Conference Titles: 1950, 60, 61, 62
- 2 National Titles: 1961, 62

Men Track

- 18 Southwestern Conference Titles: 1934, 35, 37, 38, 1941, 42, 44, 46, 48, 49, 1950, 51, 53, 56, 58, 1969, 1970
- 17 SWAC Titles: 1934, 35, 36, 37, 38, 1941, 42, 44, 46, 48, 49, 1951, 53, 56, 58, 69, 70
 - 1 Astrodome Federation National Titles: 1970
 - 1 NAIA Outdoor Titles: 1968
 - 2 NAIA Indoor Titles: 1968-1969
 - 3 NAIA District 8 Titles: 1968, 69, 75

Women Track

- 2 SWAC Indoor Titles: 1976, 1977
- 2 AIAW National Titles: 1974-1976
- 2 USTFF National Titles: 1974, 1976
- 2 SWAC Outdoor Titles: 1974-1975
- 3 Astrodome National Federation Titles: 1972, 73, 74

Golf

10 Southwestern Athletic Conference Titles: 1959, 1963, 64, 66, 67, 68, 69, 1970, 71, 72, 73

Tennis

18 Southwestern Athletic Conference Titles: 1938, 1947, 48, 49, 1950, 57, 58, 59, 1960, 61, 62, 64, 65, 66, 67, 68, 69, 1970

Baseball

2 NAIA District Titles: 1970-71

4 NAIA Zone Titles: 1970, 71, 73, 75, 76

NOTE: W. J. Nicks Coached the Football Team 1952 to 1965

1978 SWAC FOOTBALL

September 2nd-1:30 p.m. -- MVSU at Bishop -TSU at Alabama State 2nd September 9th-7:30 p.m. —Alcorn State vs. Grambling — Shreveport, Louisiana 2:00 p.m.-MVSU at Kentucky State -TSU at Tennessee State Qth -SU at Tuskee September 16th-7:30 p.m.—Prairie View vs. Jackson State — Jackson, Ms. 7:30 p.m.-MVSU at UAPB September 16th -Alcorn at Alabama State September 23rd-6:30 p.m.-Prairie View vs. Southern Univ. - Baton Rouge, La. 7:30 p.m.-MVSU at TSU -Alcorn at Central Michigan September 23rd September 30th-1:30 p.m.—Alcorn State vs. South Carolina State — Orangeburg, S.C. September 30th -Alcorn at South Carolina State September 30th-7:30 p.m.-Prairie View vs. Grambling - Beaumont, Texas October 7th-7:30 p.m. — Prairie View vs. Southwest Texas State — San Antonio, Texas -UAPB at Texas State University 2:00 p.m. -Tennessee State vs. Grambling - Beaumont, Texas October 7th -Alabama State at Southern University -Texas State University at Alcorn October 14th-1:30 p.m. —Grambling vs. Mississippi Valley — Itta Bena, Mississippi October 14th -Texas State University at Southern University 11:30 p.m. -Prairie View vs. Texas Lutheran - Prairie View, Texas October 21st-7:30 p.m. -Southern University vs. Alcorn State - Jackson, Miss. 7:30 p.m. -Prairie View vs. Bishop - Dallas, Texas October 21st -TSU at TSU October 21st -Mississippi Valley State University at TSU October 28th-1:30 p.m. -Prairie View vs. Mississippi Valley - Itta Bena, Mississippi October 28th -Bethune Coakman at TSU -SU at Tennessee State -Bishop at Alcorn November 4th-1:30 p.m. — Texas Southern vs. Jackson State — Jackson, Mississippi 1:30 p.m.HC -Prairie View vs. UAPB - Prairie View, Texas November 4th -Alcorn at Mississippi Valley State University -Howard at SU November 11th-1:30 p.m. —Texas Southern vs. Langston University — Langston, Oklahoma 1:30 p.m. — Prairie View vs. Alcorn — Prairie View, Texas November 11th -TSU at Morgan State -Florida A&M at SU November 18th-1:00 p.m. — Jackson State vs. Alcorn State — Lorman, Mississippi 7:30 p.m. — Prairie View vs. Texas Southern — Houston November 25th-1:30 p.m. —Grambling State vs. Southern University — New Orleands, La. November 25th-1:30 p.m. Grambling vs. SU

Panthers . . . thru the year



1917 PANTHER TEAM

1958 Championship Team



1970'S PV ACTION IN THE ASTRODOME

